

TRICS Consortium Limited

TRICS Multi-Modal Methodology 2024



October 2023

Author: Ian Coles, Project Director, TRICS Consortium Limited



Contents

1.	What is TRICS?	. 1
2.	Methodology Background	. 2
3.	Methodology Overview	. 3
4.	Undertaking a Site Visit	. 4
5.	Producing a Survey Specification	20
6.	Further Reading & Contact Details	24

Appendices

APPENDIX A .	
	TRICS Site Visit Forms 2023
APPENDIX B .	
	Example of a Fully Observational Survey Specification
APPENDIX C .	
	Example of a Part Observational Survey Specification
APPENDIX D.	
	Example of a Full Interview Survey Specification40
APPENDIX E	
	Example of a "Town Centre Exception" Survey Specification
APPENDIX F	
	Example of a "Embedded Exception" Survey Specification
APPENDIX G.	
	Example of a Primary School Survey Specification59
APPENDIX H.	
	Example of a Secondary School Survey Specification73
APPENDIX I	
	Example of a Greater London Survey Specification



1. What is TRICS?

- 1.1. TRICS (see www.trics.org) is the system that challenges and validates assumptions about the transport impacts of new developments. It is the industry standard system for assessing trip rate generation across the UK and Ireland, with a membership of approximately 380 organisations, including local authorities, consultants, and educational establishments. Its software is used at around 500 locations, with well-attended annual TRICS User Meetings and TRICS Training & Development Forums held at regional locations. TRICS has an ongoing programme of system development and data collection, incorporating an interactive "community" approach involving all member organisations.
- 1.2. As of September 2023, the TRICS database consists of 6,526 development sites and 9,118 directional transport surveys across the UK and Ireland, covering 124 separate land use classifications from retail superstores to hospitals, offices to schools: a wide variety of development types covering a range of strategic location types. Its annual data collection programme consists of many vehicular and multi-modal transport surveys across the UK and Ireland. Over the last 24 years, the proportion of surveys being multi-modal in nature has significantly increased, and multi-modal surveys regularly outnumber traffic surveys within the annual programme.
- 1.3. A free 1-month trial of the latest version of the TRICS software is currently available without any obligation. Please visit www.trics.org for further details.



2. <u>Methodology Background</u>

- 2.1. TRICS has been actively engaged in annual data collection programmes since its 1989 launch, with multi-modal ("person trip") surveys undertaken since 2000. The methodology outlined in this document applies to multi-modal surveys, but it is also valid for undertaking traffic-only surveys to the TRICS standard.
- 2.2. In addition to the annual data collection programme, TRICS has also produced the Standardised Assessment Methodology (SAM) for monitoring the effect of Travel Plans. Following this methodology, numerous independently commissioned surveys take place each year, with the results added to the TRICS database. SAM surveys are in a similar format to our standard multi-modal surveys, with additional information on a site's Travel Plan also included. This document sets out the methodology for all multi-modal TRICS-compliant surveys, from the initial site visit through to the production of a detailed survey specification and can be used as guidance for anyone wishing to undertake multi-modal or traffic surveys that are compatible with TRICS.



3. <u>Methodology Overview</u>

- 3.1. To undertake a multi-modal TRICS survey, data collectors should follow the procedures in this document to ensure that the survey will be compatible with TRICS data standards and definitions.
- 3.2. There are some requirements that need to be met. Firstly, the site should be visited, with a number of checks undertaken including boundary integrity, site access, identification of local public transport provision, on-site and off-site parking provision, and assessment of other factors such as "through trips" and non-site activity, all of which are explained in this document. Data collectors should put these checks into practice at each site visited.
- 3.3. The second stage of the process is to produce a survey specification, which is designed to be as thorough yet as straightforward as possible, so that it can be passed on to a third party to undertake the survey. The survey specification will identify exactly what needs to be recorded at each individual enumerator location, both in terms of visual observation and face-to-face interview. The specification will include an initial section of information on the site's location and survey duration, followed by instructions covering what is required at each enumeration point. Finally, photographs of site access points and any other important site features are included at the end, linked to the descriptive text in the specification.
- 3.4. Once the specification has been produced, the survey itself can be undertaken, following the instructions given. If the survey is conducted in accordance with the specification, then the final results will be compatible for inclusion in the TRICS database (subject to the TRICS data collection forms being completed in full, and all supplied data being put through standard TRICS validation testing).



4. <u>Undertaking a Site Visit</u>

- 4.1. The first stage in the multi-modal survey process is a visit of the site. The site characteristics must be clearly determined, and a "shorthand" specification prepared at the site using the standard TRICS site visit form (see Appendix A).
- 4.2. The checks undertaken during a site visit should be as follows:
 - Site boundary integrity
 - On-site parking provision and use of site parking by non-site users
 - Relevance and observation of off-site parking
 - Local public transport provision
 - Total number of access points
 - Exclusion of through-trips
 - "Cross-over" trips from adjacent sites
 - Exceptions for some "town centre" and "embedded" developments
 - Exceptions for surveys at schools
 - Avoidance of double counting
 - Type of survey required ("Fully Observational, Part Observational, Full Interview")
 - Format of head counts
 - Determining if a Servicing Vehicles count can be included
 - Optional "Journey Purpose" counts for Employment and Residential SAM sites
 - Additional count modes for Greater London sites
 - Special survey conditions
 - Total number of enumerator locations required at any one time
 - Requirements of each enumerator location
 - Site photographs

4.3. Check 1: Site boundary integrity

- 4.3.1. The first thing to determine is whether the site has a secure boundary which would allow the survey to be undertaken at the site boundary access points rather than at the front door(s) of the site building(s) (see 4.9). The general rule is the lower number of access points the better, requiring less enumeration staff, but sometimes sites with many access points cannot be avoided. Access points should include vehicle accesses, pedestrian/cycle/scooter accesses, and "unofficial" pedestrian accesses (such as a clearly marked worn grassed area etc. which is obviously used by visitors to and from the site).
- 4.3.2. From time to time there are sites with a large open frontage, which means that people can access the site across a wide area. For smaller open frontages it might be possible to have "patrolling" enumerators in place, but for larger frontages a full interview survey at doors to the site building(s) would be more appropriate than a survey at external access points.



4.4. Check 2: On-site parking provision and use of site parking by non-site users

- 4.4.1. The site should be checked to see what type of on-site parking provision is available, if any. All types of parking provision should be noted. For most land uses this will consist of communal marked or unmarked parking areas, sometimes with spaces reserved for specific people. For residential developments parking may consist of on-street availability, driveways, garages, allocated bays and communal (non-allocated) parking areas. All such availability should be recorded.
- 4.4.2. An important part of this check is to see whether any non-site users are likely to use the site's parking facilities. Such activity should always be excluded from the survey count, as this could lead to misrepresentation in the count data. An example of this situation may be a school located next to a leisure centre. If you were going to survey the leisure centre, you would clearly need to exclude all vehicles and occupants using the leisure centre car park for the purposes of picking up and dropping off children at the school next door.
- 4.4.3. You will need to ascertain whether parking activity by non-site users is likely to take place, and if so, how to deal with it. If such activity cannot be directly observed and excluded, enumerators will need to interview pedestrians at strategic locations to ensure that both the unwanted vehicle and vehicle occupant trips are excluded from the count.
- 4.4.4. A factor that may influence whether non-site activity takes place at the site is whether parking restrictions apply (and if so, whether such restrictions are enforced with penalties). For example, a residential development may display signs stating that only resident permit holders are permitted to park at the site. Another example may be a food superstore which has a car park operated and maintained by a company enforcing a "maximum stay" or "customers only" rule through visible measures. Anyone commissioning a survey should take such restrictions and measures into account when producing the survey specification on a site-by-site basis.

4.5. Check 3: Relevance and observation of off-site parking

- 4.5.1. When checking parking at a site, it is always best to do so at times of peak site activity, to ascertain if it is likely that parking will reach capacity at any time during the survey. Peak times will vary by site type: examples might be 0800-0900 and 1700-1800 for office sites, or 0800-0900 and 1500-1600 for school sites. If the car park does get full (or on-site parking is simply not available/on-site parking is charged), you will need to include off-site parking for use of the site within the survey specification.
- 4.5.2. The identification of off-site parking for use of the site may sometimes be straightforward. For example, there may be a road just outside the site that is suitable for parking when the site car park is full. In such a case, enumerators should be strategically placed so that such parking (but only for the use of the site) can be identified. At other sites it may not be so clear, with off-site parking taking place outside of the enumerator's view. In this instance, interviews of pedestrians entering and exiting the site at appropriate access points should include the identification of off-site vehicle and vehicle occupant trips. The interviewer will need to identify what type of vehicle has been used, and whether the person (or people) have been dropped off or have parked themselves. If people have been dropped off, both a vehicle arrival and a departure will need to be recorded. This process will of course be reversed for people walking out of the same access point(s).



- 4.5.3. An important rule to remember is that drivers of vehicles picking up and dropping off at a site must always be excluded from the vehicle occupants survey count wherever this is possible. Only occupants of vehicles who physically visit the site itself should be recorded as true vehicle occupants. This rule applies to drivers of private vehicles as well as taxis.
- 4.5.4. There will clearly be sites where there is very limited parking, and in these cases a careful decision will need to be made as to whether all off-site parking can be reliably observed, or if interviews are needed covering all pedestrian arrivals and departures. In any case, it is vital that all parking for visiting a site is correctly recorded, rather than just the parking that can be observed directly, to avoid under-counting. There is no physical distance threshold for off-site parking by site users. All traffic generated by a site must be identified and recorded.

4.6. Check 4: Local public transport provision

- 4.6.1. The availability of any observational bus/tram stops which may be used to access the site (including those located within the site itself) needs to be recorded during the site visit, as well as the general availability of bus routes and train stations within the local area.
- 4.6.2. In some very rare cases, bus passengers may be observable, but in almost all cases there will be the need for interviews to correctly ascertain the main mode of travel. There is no "outer limit" for the inclusion of bus passengers if the option to use a bus to visit the site being surveyed is available, then this mode of travel should be included in interviews to ascertain the main mode used, this main mode being judged by the greatest distance travelled by any one method. For internal bus stops, interviews of bus passengers are still required if the main method of transport by distance could potentially be rail (see 4.6.3).
- 4.6.3. If there is a train station within the town/city that could potentially be used as the main method of transport for any site visitors, there will be the need to include the train passenger option for all interviews where mode of travel is not clear. The general rule here is to consider rail as a mode option if it is at all possible that main mode would be by rail.
- 4.6.4. The same rule as 4.6.2 applies to any underground/metro passengers. The identification of any relevant stations in the locality will be required, and the interviews adapted accordingly.
- 4.6.5. The important thing to remember here is that people may walk a significant distance from the nearest bus stop to the site (or from the local train station), and that interviews incorporating all relevant modes will be required whenever there is doubt as to the main mode of travel being used.
- 4.6.6. Taking this into account, you can then identify whether public transport trips are to be part of the multi-modal survey count, and whether such trips can be identified through observation, interview, or both. Note that almost all multi-modal surveys require an element of interviewing to take place.
- 4.6.7. If a site has a single access for all modes onto a main road, with a bus/tram stop either side of the road just outside the access, with no train station in the town, and no other relevant bus stops in the local area, then the recording of bus/tram passenger trips are made simple. The enumerator will be able to identify bus/tram passengers by standing at the site access and recording site users which also use either of the two bus/tram stops.



- 4.6.8. However, sites are rarely so easy to survey. If there are bus/tram stops outside any clearly observational distance, which could possibly be used by bus/tram passengers, or if there is a local rail facility available, interviews covering all potential main mode options will be necessary. All pedestrians (and scooter users) walking into the site at the appropriate access point should be asked if they have walked to the site or arrived by bus/tram/train/underground etc, and vice versa for departures from the same access point.
- 4.6.9. Of course, unless a railway station is located directly opposite a site access (and is the only station that could possibly be used), interviews of pedestrians (and scooter users) will always be required if a station is located within a reasonable distance (judged on a site-by-site and land use category basis).

4.7. Check 5: Total number of access points

- 4.7.1. All access points crossing the site boundary must be included in the survey specification (unless a full interview survey at doors to the site building(s) is to be undertaken). During the site visit each access point should be identified through a thorough check around the site perimeter. The total number of access points should be recorded, as should the total number of access points that are available to vehicles. This will give a rough idea of the level of enumeration staff that will be required at the site when the survey commences, with this number being refined once the complexity and workload of the survey is fully determined.
- 4.7.2. Access points should include both official and unofficial accesses. For unofficial accesses, the site visit should carefully determine if such locations are to be included in the survey. For example, a hole in a fence may be often used by site users, this fact being identified by evidence of use such as worn-out grassed areas etc. In such an instance the unofficial access should be included. However, if such a potential access does not show this evidence of people passing through it, then it can be ignored after careful consideration. In cases where it is not clear that an unofficial access point is used or not, it should be provisionally included in the survey prior to confirmation of its use (or non-use) with the site owner/operator.

4.8. Check 6: Exclusion of through-trips

- 4.8.1. It is very important that all trips passing through a site, which are not associated with visiting the site itself, are excluded from the survey count. This can often happen with some types of residential development (amongst others), whereby there is a main access for all modes at the front of the site, and a rear access for pedestrians. Such a scenario can often be described as a short-cut for the local population, either on foot, by cycle or by scooter.
- 4.8.2. There are two ways to exclude through trips; observation and interview. For enumerators to be able to fully observe and exclude through trips, all access points potentially used for through trips must be in full view. Where through trips cannot be observed, they must be identified and excluded by interview whenever there is the possibility of such trips taking place. Such interviews will need to be conducted, inbound and outbound, at all access points potentially used for through trips in each case. For example, if someone walks, cycles, or rides a scooter into the main access at the front, the enumerator recording this access should first ask the person whether they are visiting the site or passing through it. If passing through, the trip should be whether the person has come from the site or walked/cycled/ridden a scooter through it. If the interviews are conducted correctly, the through trip would have



been completely and successfully excluded. This approach also guarantees that genuine trips to and from the site are recorded correctly.

4.8.3. The above deals with non-vehicular through trips, but there can also be the possibility of the site being used as a vehicular through-route. In such cases, ANPR technology will be necessary to identify such trips taking place and excluding them from the survey count (for both the various vehicle count types and the vehicle occupants count). A through-trip time threshold will need to be established, with all vehicles (and vehicle occupants) passing through a site within that threshold considered to be a through-trip (and therefore deducted from the inbound and outbound trips observed by the enumerators at the appropriate access points).

4.9. Check 7: "Cross-over" trips from adjacent sites

- 4.9.1. There may be a scenario where "cross-over" trips to and from an adjacent site may take place. Such trips also need to be correctly identified and recorded. An example of a cross-over trip could be where there is a retail park being surveyed, and right next to it is a stand-alone retail store, the two sites separated only by a very low wall, a standard access or something similar, which allows pedestrians to walk between the two sites.
- 4.9.2. As all trips to and from the development being surveyed need to be recorded, so too do such cross-over trips, as long as all of these trips involve an actual visit to the site being surveyed and are not "through trips" (see 4.8). Again, correct recording of cross-over trips can be achieved by observation or interview, whichever is appropriate. The key is to make sure that the correct main mode by which the person visited the combined retail park and adjacent store is recorded, rather than the "pedestrian" walk between the two developments, which would of course give misrepresentative results.
- 4.9.3. The best way to achieve a correct result in these situations is to include pedestrian/cyclist/scooter rider "cross-over" all-mode interviews at the appropriate location where the two sites meet. The enumerator would ask all those entering the retail park (or whatever type of site it is) by non-vehicular methods if they have arrived by vehicle, on foot, by bus, etc. in the usual way. The area connecting the two sites then simply becomes an additional access to the site being surveyed. The reverse would of course be necessary for outbound cross-over trips. Sometimes such trips could be observable, but if any doubt, interviews are always the safest option.
- 4.9.4. In both of the following cases a vehicle arrival and departure should be recorded, with the appropriate number of vehicle occupants:
 - a) Person parks in adjacent site, walks into surveyed site via a pedestrian access, visits the surveyed site, and then walks out of it at the pedestrian access before driving away.
 - b) Person parks in the surveyed site, visits it, walks out of the site at the pedestrian access to the adjacent site, and then returns to the surveyed site via the access before driving away.
- 4.9.5. In each instance of a) and b) above, the pedestrian movement between the two sites should always be excluded from the survey count. Of course, if the person visiting both sites has arrived in the area on foot (and departs on foot) then a pedestrian arrival and departure should be recorded (the same applies to bus trips, cycling, riding scooters, etc).



4.9.6. In all cases, it is important to remember that only trips which include a visit to the site being surveyed are included in the survey count (see 4.4 and 4.8).

Check 8: Exceptions for some "town centre" and "embedded" developments

- 4.10.1. There are some important interview exceptions that need to be put in place for certain development types in "town centre", "local centre" and "embedded" locations (the latter possibly being a retail unit being surveyed on its own within a larger retail park). These are important, as without them surveys could end up with misleading results. Data collectors should be very careful in identifying a site that is likely to be part of a "greater trip", as wordings of interviews vary slightly (but with potentially significant implications for survey results) at such developments. There are slightly different exception approaches to certain "town centre" and "local centre" sites when compared to "embedded" sites, as explained below.
- 4.10.2. For "town centre" or "local centre" developments, not all land use types are subject to interview exceptions. For example, a hotel in a town centre can be surveyed using the standard multi-modal interview technique (i.e. people walking in and out of the hotel building can be asked what their main method of transport is for the particular trip being made). Exceptions requiring more careful interview formats do apply to developments such as town centre convenience stores, where trips may be part of a "greater journey" or a pedestrian trip taken during a work break etc, and they also apply to centrally located pub/restaurants and similar. It is important that the correct context of the trip being made is identified for such sites.
- 4.10.3. Using a town centre convenience store as an example (in this case a site without its own onsite parking), any pedestrian/cyclist/scooter trips taken during a break from the place of work/study (and directly from the home) first need to be identified by asking the question: "Have you walked/cycled/scootered here from your home, place of work or study?" If the answer is yes, then the trip can be dealt with by recording a pedestrian, pedal cycle, or scooter arrival. If the answer is no, it then we need to establish whether the person has just arrived in the local area. If they have, then the general question asking what main method of transport (by distance) has been used for the trip can be asked. However, if the person has not just arrived in the local area and is visiting the site as part of a "greater trip", then they should be recorded as a pedestrian, cyclist, or scooter rider accordingly, as it is not the site being surveyed that is the main attractor of the journey to the local area. The key here is to ensure that the correct context of the trip to the surveyed site is captured and recorded correctly. Of course, this principle applies to both inbound and outbound trips. Failure to record the context of each trip correctly would lead to misrepresentative results by each mode. For example, without interview exceptions in place, someone walking into a town centre convenience store may give their main method of transport as being vehicle, when in fact the vehicle trip was actually made earlier to the town centre and it is actually a pedestrian trip that is being generated by the store. An example of a "town centre" exception survey specification is provided at the end of this document.



4.10.4. The following table provides guidance on the rules for recording trips to and from "town centre" and "local centre" exception sites such as convenience stores etc (in this example without on-site parking availability). Note the same approach as shown below to vehicle trips also applies to other modes; it is the timing of the trip that provides its context in being recorded.

Someone walks to the site during a work lunch break and then walks back to work.	Pedestrian arrival and a pedestrian departure recorded.
Someone drives to the local area and visits the site first, before moving on to other developments in the town centre.	Vehicle and vehicle occupant arrival and a pedestrian departure recorded.
Someone drives to the local area and visits various developments before visiting the site last and then driving home.	Pedestrian arrival and a vehicle and vehicle occupant departure recorded.
Someone drives to the local area and visits the site mid-way between visiting other local developments before driving home.	Pedestrian arrival and a pedestrian departure recorded.

4.10.5. If a town centre exception site does have its own car park, then the following, more complex guidance rules would apply. The complexity of this scenario means that such sites are not often surveyed, as the interviews would need to be significantly more detailed than sites without their own on-site parking, and the layout of the site would have to be such that each of the trip scenarios could be correctly identified. Again, the example mentions vehicle trips, but the same principles would apply to other modes.

Someone walks to the site during a work lunch break and then walks back to work.	Pedestrian arrival and a pedestrian departure recorded.
Someone drives to the site and parks there, visits the site, and then straight afterwards drives away.	Vehicle and vehicle occupant arrival and a vehicle and vehicle occupant departure recorded.
Someone drives to the site and parks there, visits the site, and then goes on to visit other local developments before returning to the site and drives away.	Vehicle and vehicle occupant arrival, followed by a pedestrian departure, followed by a pedestrian arrival, followed by a vehicle and vehicle occupant departure recorded.
Someone drives to the site and parks there, walks straight out of the site to visit the local area, and returns to visit the site later (and interacts with it) before driving away.	Vehicle and vehicle occupant arrival, followed by a pedestrian departure, followed by a pedestrian arrival, followed by a vehicle and vehicle occupant departure recorded.
Someone drives to the site and parks there but only uses the site as a car park to visit the local area and does not actually visit the site.	All trips ignored.
Someone drives to the local area and parks away from the site, and then visits the site at some point during their stay.	Pedestrian arrival and a pedestrian departure recorded.

4.10.6. Note that the "town centre" approach may occasionally also be needed outside of actual town centres, where there is the possibility of similar "multi-trip" activity taking place, but most of the time exceptions will apply to actual town centre or local centre sites.



- 4.10.7. For "embedded" developments, there is the example of an individual retail store being surveyed within a greater retail park in a suburban location. In such a case, people walking from another store to the store being surveyed cannot be recorded as pedestrian trips, as this would be equally as misleading. What needs to be identified in such cases is the main method of transport that visitors to the surveyed store use to arrive at/depart from the greater retail park. This just requires a slight change to the wording of the main mode question in the survey interview. For non-exception sites the question may look like this: "For this particular journey, has your main method of transport (by distance) been vehicle, walking, cycle, scooter, bus or train?" For an embedded development, the wording would change to this: "Has your main method of transport (by distance) to this retail park been vehicle, cycle, scooter, walking, bus or train?" This slight change makes the context of the trip much clearer for people being interviewed. An example of an "embedded" survey specification is included at the end of this document.
- 4.10.8. There is one further exception to consider for surveys at sites that have outdoor seating where there is no fixed pedestrian access to the outdoor area. An example is a café in a town centre (as multi-modal TRICS surveys don't tend to take place at cafes outside of central areas), although the same would apply to a pub or a restaurant with outdoor seating. If a survey is to take place at one of these development types, careful consideration should be given as to how people who physically enter and exit the site are recorded in relation to those who may arrive and site at the outdoor tables. Because of this anomaly, survey specifications including outdoor seating areas that are not bordered with people directed to a specific site access point are somewhat more complex, with extra wording required to prevent potential double-counting taking place. The TRICS team can provide further guidance on this upon request.

4.11. Check 9: Exceptions for surveys at schools

- 4.11.1. There is also an important exception for surveys at primary and secondary schools. For TRICS surveys at such sites it is important to prevent over-representation in the counts when compared to other development types, so surveys at schools have a specific requirement that needs to be observed. This exception applies to parents and others who drop their children off and pick them up at schools by vehicle. In short, drivers of any vehicles that physically enter and exit schools within their vehicles should be recorded as vehicle occupants, whilst those that park off-site and walk in and out of schools with their children should be excluded (and in effect considered the same as taxi drivers). In all cases, all children arriving at and departing from a school should be included.
- 4.11.2. The reasoning behind this exception is to achieve a balance between those considered to be truly making a vehicular trip to and from a school and those who are deemed to be undertaking a vehicular pick-up or drop-off, without making the survey too complicated and resource intensive. The exception is, therefore, designed to prevent over-representation, whilst at the same time recording parents and guardians who are physically entering and exiting a school development within their vehicles being a genuine trip to and from the school as vehicle occupants, which is a necessity due to the practicalities of surveying school sites. This approach therefore also records school staff (and visitors) driving to and from work and parking within the site correctly as vehicle occupants. Any staff or visitors that park off-site for visiting the school should also be recorded as vehicle occupants, and enumerators should take special care to correctly identify such trips. Careful observation plus interviews will allow these trips to be recorded correctly. It is important to note that any parents parking off-site who are visiting the site for a meeting at the school or any other specific event should be



recorded as vehicle occupants (wherever this is achievable), as in such cases they are to be treated the same as visitors.

- 4.11.3. These rules are also designed to avoid survey enumerators having to be located within the school premises, which would both be impractical in terms of the number of enumerators that would be required (presumably in many cases covering many front doors within a school) and is also designed to avoid any potential legal issues. TRICS believes that this approach is the most representative and easiest way of dealing with what is a complex issue, allowing clear consistency.
- 4.11.4. It should also be noted that although parents and other drivers dropping off and picking up children off-site are not recorded as vehicle occupants (whilst their children are recorded), their vehicles should always be recorded as inbound and outbound trips, both for morning drop-offs and afternoon pick-ups, as all vehicles visiting a school should always be recorded, regardless of whether they physically enter a site, to provide an accurate record of vehicles on the network.
- 4.11.5. Another point to note is parents or others who take children to and from school by modes other than vehicle should always be recorded as genuine trips to and from the school, so this exception only applies to vehicle occupants. All non-vehicular trips are, therefore, recorded in the same way as for any other development type. For example, a parent walking to school with their child and then walking home on their own would be recorded as two pedestrian arrivals and one pedestrian departure.
- 4.11.6. For nursery school sites, all parents arriving at and departing from a site should always be included, regardless of the mode of transport used, and regardless to whether, if using a vehicle, they park on-site or off-site. Therefore, the exceptions for primary and secondary school sites explained in this section do not apply to nursery school sites.
- 4.11.7. Considering the above, here are some practical examples of how trips should be dealt with for school surveys.

Someone walks to the school with their child, drops them off, and then walks home.	Two pedestrian arrivals and one pedestrian departure recorded.
Someone drives their child to the school, with the vehicle physically entering the site, drops off their child, and then drives home.	The vehicle is recorded both inbound and outbound. The parent is recorded as both an inbound and outbound vehicle occupant, and the child is recorded as an inbound vehicle occupant.
Someone drives their child to the school, parking off-site and then walking the child to the school gate, before returning to the vehicle and driving home.	The vehicle is recorded as both inbound and outbound. The child is recorded as an inbound vehicle occupant.
Someone travels to the school by public bus, gets off the bus near the school, and walks the last part to the school gate with their child, before returning home using the same bus service.	Two bus passenger arrivals are recorded, followed by one bus passenger departure.
A teacher drives their vehicle into the school and uses the internal car park.	One vehicle arrival is recorded, along with one vehicle occupant arrival.
A teacher or a visitor parks off-site for visiting the school, and then walks into the site.	One vehicle arrival is recorded, along with one vehicle occupant arrival.



4.12. Check 10: Avoidance of double counting

- 4.12.1. When visiting a site, you must also ensure that there will be no possibilities of double counting taking place. Some of the situations described earlier in this document show how double counting can creep into the data collection process, so all such potential instances of this should be avoided.
- 4.12.2. An example of a double counting hazard might be a small leisure centre with its own car park whilst at the same time being a site that requires interviews at the building's front door to ascertain off-site parking and non-vehicular modes. If someone was placed at the leisure centre front door to interview pedestrians, but someone else was placed at the vehicle access to record vehicles entering and exiting the site car park, it is clear that there could be a potential problem of double counting, but only if the survey specification is produced incorrectly. If the wording of the survey specification is not clear enough, you may find a situation arises in this example where the vehicle occupants are first recorded arriving at the car park and are then interviewed as they arrive at the front door to the site building, therefore incorrectly doubling the count.
- 4.12.3. Another example of double counting would be a site where there are several buildings, with interviews being necessary at the front doors to each of these buildings. In such a case, there would be the possibility of "internal trips" (i.e. people walking between the two buildings), and, if not observable, such trips should be identified and excluded by interview, along the lines of "are you walking between buildings?" By carefully considering what is included and excluded by each enumerator during the survey, you will be able to avoid double counting in any situation. There are many individual circumstances on a site-by-site basis which could potentially cause such issues, and which therefore need to be considered and mitigated for.

4.13. Check 11: Type of survey required ("Fully Observational", "Part Observational, "Full Interview")

- 4.13.1. There are three types of TRICS survey which, during the site visit and the production of a shorthand specification, you will be able to decide on in the case of each individual site. The three survey types can be defined as follows.
- 4.13.2. **Fully Observational**: All trips to and from the site can be identified by mode through observation alone (very rare).
- 4.13.3. **Part Observational**: Some trips to and from the site can be identified by mode through observation, with the remaining trips requiring face-to-face interviews due to observational restrictions (common).
- 4.13.4. **Full Interview**: All trips to and from the site need to be identified by face-to-face interview, as no trips can be directly observed (common).
- 4.13.5. When visiting a site, each access point will need to be assessed, along with public transport provision (and whether this can be observed), for it to become clear which type of survey will need to be undertaken. Surveys vary from site to site, and there is no fixed formula by which all sites can be surveyed. TRICS allows great flexibility when producing survey specifications, subject to all appropriate site visit checks being undertaken correctly.



4.14. Check 12: Format of head counts

- 4.14.1. In all cases where interviews are required (i.e. almost all TRICS surveys), there is the possibility that a site may be so busy at peak times that a 100% sample of interviews will be unachievable (also due to people refusing to be interviewed). It is a good idea to visit a site with well-defined peak times of activity (such as large employment sites with high numbers of staff) at the busiest times, to see what general level of interviews could be undertaken in the peak period of trip activity. Regardless of this, TRICS advises that the use of head counts is incorporated into every survey specification where interviews are required.
- 4.14.2. When visiting the site, the number of enumerators that would be required to obtain the equivalent of a 100% survey sample, on an access-by-access basis, should be decided. For example, if one of the site's accesses could be covered by a single enumerator undertaking interviews and recording both inbound and outbound head counts (so that the interview sample at this access can be factored up to 100%) then this is fine. However, the same access may be particularly busy and may require two enumerators. In such a case, both enumerators would undertake inbound and outbound interviews, with one enumerator undertaking the inbound head count whilst the other undertakes the outbound head count.
- 4.14.3. In a scenario of a full-interview survey, a dedicated enumerator could undertake both the inbound and outbound head count at the front door to the site building, whilst other enumerators interview as big a sample of people as is possible. In other cases, it may be decided that the third enumerator is not required, with the two enumerators at the front door both interviewing inbound and outbound and each taking on either the inbound or outbound head count at the same time. In all cases, the resultant inbound and outbound interviews would then be factored up (by each access point) by the head counts, so that a 100% equivalent interview sample is obtained. As with all samples, it is important that as many interviews as possible are obtained to maximise the reliability of the factoring process. Factoring should take place based on the mode split proportions obtained through the survey interviews.
- 4.14.4. Another consideration with head counts is the possibility of them leading to over-counting if certain trips (such as through-trips) are taking place at a site. Therefore, steps should be taken in such circumstances to ensure that only the proportion of survey interviews that exclude through-trips or other unwanted trip types is reflected when the head count is factored up to get an equivalent 100% interview sample. For example, say there were 100 inbound trips recorded through a head count, and 75 interviews were undertaken, with 15 of these being identified as through-trips. In such a case, the proportion of actual trips identified by interview (60) compared to through-trips (15) would be 80% to 20%. Therefore, before factoring takes place, the total inbound head count should also be reduced to 80%.
- 4.14.5. For some surveys, there may be the need to include cyclists and scooter riders in head counts (along with people walking into and out of sites), should there be the possibility of cyclists or scooter riders using the site as a through-route. As discussed in 4.13.4, if it is necessary to interview cyclists and scooter riders to determine if through-trips are taking place, the proportion of head counts that are to be used to factor up the interview sample to 100% by each mode should be reduced in accordance with the level of cyclist/scooter rider through-trips that are identified by these interviews.



4.15. Check 13: Determining if a Servicing Vehicles count can be included

- 4.15.1. For all TRICS surveys a Servicing Vehicles count should always be included in a survey specification in cases where such a count is considered physically possible, meaning where all vehicles undertaking a servicing function can be correctly identified. To decide whether a survey can include a Servicing Vehicles count, it is important to understand this count's definition, and how it interacts with the overall set of "standard" TRICS counts.
- 4.15.2. Firstly, it is important to understand that the Servicing Vehicles count is not in addition to the "standard" TRICS count. Instead, it is to be considered an extract of it. So, all count figures in a Servicing Vehicles count will also be included in the overall standard count. This means that what TRICS considers a servicing vehicle entering a site being surveyed will be recorded in the standard count (for whichever vehicle type it is), whilst also being duplicated in the Servicing Vehicles count. It should also be noted that the Servicing Vehicles count only incudes OGV's, LGV's, cars and motorcycles, with the count being split between these four sub-types. Therefore, it should be noted that, as the Servicing Vehicles count is an extract of the standard overall count, a figure in the Servicing Vehicles count for any given time period can never be higher than the corresponding figure (i.e. time period and inbound/outbound direction) in the overall count.
- 4.15.3. A servicing vehicle is defined by TRICS as a vehicle undertaking any servicing activity at a site. It is very important to realise that it is the servicing activity taking place that determines the recording of a Servicing Vehicle in TRICS, rather than just looking at the physical type of vehicle and making an assumption about it. Servicing Vehicles can include the following types:
 - Delivery vehicles
 - Refuse and recycling vehicles
 - Utility company vehicles
 - Couriers
 - Fast food deliveries
 - Building and repair vehicles
 - Plumbers and maintenance vehicles
- 4.15.4. It is important to note that any vehicles that are owned by the development being surveyed that are also technically performing any of these servicing activities should be included in the Servicing Vehicles count. For example, if a courier distribution depot is being surveyed, all the delivery vehicles of that courier company entering and exiting the site should be included as Servicing Vehicles as well as in the standard overall count.
- 4.15.5. For a Servicing Vehicles count to be included in a survey specification, it is essential that all such vehicles could be correctly identified. If there is a reasonable chance that a significant proportion of such vehicles could be missed or incorrectly identified, then a Servicing Vehicles count should be excluded from the survey specification. We can take two examples to illustrate this. The first is a large industrial estate. At such a site, we have learned that a Servicing Vehicles count could be very difficult, as potentially many vehicles such as work vans could either be undertaking a servicing activity or could merely be employees of industrial units arriving at or departing from work, and there is no easy way to identify the difference. A second example is a site where servicing activity might be easier to observe and identify, and this is a care home with a dedicated car park. In this case, there is a much greater likelihood of such trips being correctly identified. There is no guarantee for any site that all servicing



vehicles would be correctly identified (and a large residential development is a good example of where such a count could not be correctly determined, whilst a small residential development may be better suited, where although some residents may arrive in vans etc after work such trips could be better identified and split from true servicing trips). A decision should be made based on the likelihood (or not) that a very high proportion of such vehicles could be identified and recorded with a good level of confidence. In the case of a full interview (front door) survey, unless servicing vehicles could be observed with high confidence then this count should be excluded.

4.16. Check 14: Optional "Journey Purpose" and "Origin & Destination" counts at Employment and Residential SAM sites

- 4.16.1. Standardised Assessment Methodology (SAM) surveys at sites within the TRICS Employment and Residential land use categories can also include a Journey Purpose count. It is rare that surveys include this additional count type, and it is always excluded from the annual TRICS regional data collection programme, but it is an option for those wishing to directly commission TRICS-compliant multi-modal surveys. This count is designed to record a split of journey purposes based on the "Total People" count, obtained through additional interviews. When visiting a site, decisions will need to be made as to how journey purpose is to be identified. These decisions will affect the production of the survey specification accordingly.
- 4.16.2. Because the gathering of journey purpose data requires interviews of car drivers and passengers (in addition to interviews of non-car users), interviews would need to be undertaken at building front doors within the site, rather than at site boundary access points, to avoid causing traffic congestion (and TRICS surveys cannot involve stopping drivers in their vehicles and interviewing them in this way). At sites where there is no on-site car park the methodology will probably not need to be altered significantly. Surveys incorporating journey purpose cannot be conducted without interviews, so the number of enumerators required should be carefully considered in these cases.
- 4.16.3. Another optional count type for SAM surveys is an Origin and Destination count. This count is not split by mode or time period. Instead, it is presented in TRICS as a straightforward list of postcodes (the first part) and frequencies, by arrivals (origins) and departures (destinations). As with Journey Purpose counts, this count can only apply in situations where there is a "front door" interview survey taking place. An example where an O/D count may take place could be a city centre office without its own car park, where everyone visiting the site walks in and out of the front door. Note that an O/D count should not be factored up using a head count, with the table of postcodes and frequencies representing just the interviews that were successfully undertaken.
- 4.16.4. During the site visit, the inclusion of an O/D count should be considered if this is deemed to be a requirement by whoever is commissioning and planning the survey. Careful consideration should be given to where the enumerators are to be positioned, as of course anyone undertaking a TRICS survey with an O/D element will need to be able to gather the maximum amount of O/D interview data.
- 4.16.5. It should be noted that Journey Purpose and O/D counts are not included as standard for any TRICS survey. They are to be considered as "optional extras". However, the TRICS system is set up to be able to include these additional count types for any commissioned multi-modal survey whenever they may be needed.



4.17. Check 15: Additional count modes for Greater London sites

- 4.17.1. TRICS surveys in Greater London (i.e. within any of the London Boroughs) are treated slightly differently to elsewhere, in that there are an increased number of transport mode sub-types required. However, the general approach to site visits is the same for Greater London as elsewhere.
- 4.17.2. When undertaking a site visit at a Greater London development, the following non-vehicular mode types should be taken into consideration:
 - Cyclists

0

- Scooter Riders
- Pedestrians
- Public Transport Users
 - Total Rail Passengers
 - Underground Passengers
 - Overground Passengers
 - National Rail Passengers
 - Docklands Light Rail Passengers
 - Bus/Tram Passengers
 - Bus Passengers
 - Tram Passengers
 - Coach Passengers
 - Water Service Passengers

So, as you can see, whereas for sites outside of Greater London the Total Rail count records rail passengers of all types in a single count, within Greater London we have this broken down into Underground, Overground, Docklands Light Rail and National Rail passengers. Likewise, whereas for sites outside of Greater London the Bus/Tram Passengers is one single count, within Greater London this is split between Bus Passengers and Tram Passengers. Also note that, unique to Greater London, there is also a Water Service Passengers count required, which also contributes to the total Public Transport Users count.

4.18. Check 16: Special survey conditions

- 4.18.1. There may be certain special survey conditions which need to be considered and actioned for a survey to proceed correctly. There are a variety of conditions that could apply on a site-by-site basis, most of which have been covered in this document so far. It is important that these conditions are highlighted and detailed on each individual survey specification. There may be other special conditions not mentioned in the following list, so care should always be taken when producing a finalised survey specification.
 - (i) Head counts for any surveys where interviews are required (see 4.14).
 - (ii) Identification and exclusion of through trips (see 4.8).
 - (iii) Cross-over trips from adjacent sites (see 4.9).
 - (iv) A unit within a site (for example a small office within a residential development), which needs to be excluded from the count (which may need a dedicated enumerator to identify trips and then deduct them from the total).
 - (v) Parking at the site for non-site purposes (needing to be excluded see 4.4).



- (vi) Off-site parking taking place for use of the site (see 4.5).
- (vii) Identification and exclusion of "internal trips" and other double counting (see 4.12).
- (viii) The need for "Journey Purpose" interviews for Employment and Residential surveys undertaken using the SAM methodology (see 4.16).
- (ix) The need for "Origin and Destination" interviews to be undertaken using the SAM methodology (see 4.16).
- 4.18.2. There is a specific condition that should be applied at residential developments where construction is ongoing at the time of a survey. In such cases, for all modes all construction activity must be identified and excluded from the survey counts. If residential developments have show homes and sales offices that can be visually observed from enumerator locations, then all trips associated with these should also be identified and excluded from the counts. This is to ensure that only genuine arrivals and departures from the fully constructed and occupied parts of residential developments are recorded, to avoid skewing of count data and the subsequent misrepresentation that this would cause. It is important that such conditions are written into the individual enumerator instructions within survey specifications as well as being indicated in the Special Conditions comments at the beginning of specifications.
- 4.18.3. A second specific condition applies to convenience stores where a cashpoint is located externally (usually on such a site's external wall). For surveys at such sites, it is important that any trips to just use the cashpoint are included in all counts and interviews, along with trips visiting the store itself. This is because TRICS considers the cashpoint machine to be an integral part of the site, in the same way as, for example, a hot food counter or a coffee machine within the site building. It is important that such conditions are written into the individual enumerator instructions within survey specifications as well as being indicated in the Special Conditions comments at the beginning of specifications.

4.19. Check 17: Total number of enumerator locations required at any one time

- 4.19.1. An enumerator location is defined as one person undertaking counts and/or interviews at any one time at a stated location. It is vital during the site visit that the total number of enumerators at any one time is identified, and exactly what each enumerator is expected to count and/or interview.
- 4.19.2. During a site visit, a basic diagram of the site should be drawn on the site visit form (see Appendix A), identifying the positions of access points, other relevant site elements and enumerators. By building up an overall picture of the site, you will be able to identify the exact number of enumerators that will be required at any one time. You will need to take account of how busy each access point is (in terms of trips by mode), and whether enumerators will be able to deal with more than one specific task at one time.
- 4.19.3. For example, a site may have a single vehicle access also used by pedestrians and other non-vehicular modes, but it may be extremely busy. In such cases, you may require 4 enumerators (2 to record vehicles and occupants 1 in and 1 out, and the other 2 to interview pedestrians/bus passengers etc. 1 in and 1 out). At a less busy site, you may be able to use just 2 enumerators instead of 4 (1 recording all modes in, and 1 out). Alternatively, in the case of an access requiring only 2 enumerators, you may feel that 1 enumerator could manage all inbound and outbound vehicles and vehicle occupants, with the second enumerator managing all inbound and outbound pedestrian/bus passengers etc. TRICS is very flexible here, and it is down to the person undertaking the site visit to decide what they feel will work best given the individual circumstances. However, the most important thing to remember is that the total



number of enumerators should be sufficient to be able to record all observable trips and to obtain a good enough interview sample (using head counts to factor up the sample to 100%), covering all potential access points.

4.20. Check 18: Requirements of each enumerator location

- 4.20.1. Once all other features of the site have been identified and recorded, you will then need to detail what each enumerator will need to record, through observation and/or interview. This will need to be written down on the site visit form (see Appendix A).
- 4.20.2. The location of each enumerator should be made clear, the direction(s) which are to be counted/interviewed, and the mode(s) which are to be recorded, along with any special conditions also clearly detailed. The total sum of all recordings by all enumerator locations on the form must equal all trips to and from the site by all modes, without any double counting taking place. Care must be taken when identifying the individual enumerator requirements, as this is the information that will be translated from shorthand notes (written during the site visit) into the detailed survey specification, which is to be used to issue direct instructions to those undertaking the survey.

4.21. Check 19: Site photographs

- 4.21.1. Site photographs are important visual aids in understanding the final survey specification. It is important that the site's accesses and any other relevant site features are photographed during the site visit, as these will be needed in the production of the specification. Photographs can often simplify a more complicated specification dealing with a site with numerous access points, helping to avoid any potential uncertainty or confusion, so they are considered very important.
- 4.21.2. It is also important that an overall site photograph, capturing the most relevant element of the site (usually the main site building or activity), is taken and supplied for inclusion with the final survey data collected, as this is an important element of the TRICS database, designed to give TRICS users visual impressions of individual sites. A relevant image will vary by land use type. For example, for a school site, the main school building should be shown (a playing field will not be that relevant to users), with a food superstore showing the main site building and its car park. A large industrial estate should show an appropriate representative section of the site buildings, whilst a residential site should show the layout of some typical dwellings within the site. An approach of common sense is required on a site-by-site basis, to ensure that site photographs are of greatest relevance and value to TRICS users.
- 4.21.3. The TRICS team finds that for complex sites with many access points, an annotated plan showing the numbered photograph positions can greatly assist in the understanding of a survey specification. Therefore, the production of an annotated plan is recommended for more complex sites to avoid any potential confusion and error at a later stage as preparations for the physical survey to take place are made.



5. <u>Producing a Survey Specification</u>

- 5.1. The bulk of the work undertaken in identifying the content of a survey specification takes place during the site visit. Producing the final specification is a process of taking the site visit notes (in shorthand) and expanding them into detailed and plain-English instructions for those planning the survey and supervising the enumerators involved in it.
- 5.2. A survey specification should consist of the following components.
 - 1) Identification of the site and its location
 - 2) Identification of TRICS land use classification
 - 3) Day of the week and survey duration required
 - 4) Total number of access points for all modes and vehicles
 - 5) Total number of enumerators required at any one time
 - 6) Type of survey required
 - 7) Identification of special survey conditions required
 - 8) Individual enumerator requirements
 - 9) Site photographs with descriptive headings

5.3. Component 1: Identification of the site and its location

5.3.1. The site should be clearly identified by name, with the street/road off which the site is directly accessed being shown. Also, the full postcode of the site should be shown, as should the Google Maps reference (being digital latitude and longitude figures to 5 decimal places). This information is important if the survey is going to be undertaken by a third party who will need to identify the site's whereabouts. An extract from Google Maps showing the illustrative location of the site should also be displayed as a quick visual aid.

5.4. Component 2: Identification of TRICS land use classification

5.4.1. The correct TRICS land use classification should be displayed (e.g. 01/A for food superstores, 05/D for private hospitals, etc). All TRICS land use classifications can be found from the opening menu of the software, with full definitions of each category available within the Help section of the system. A full list of these classifications and their definitions can also be supplied upon request to organisations that do not have a TRICS user licence.

5.5. Component 3: Day of the week and survey duration required

- 5.5.1. All surveys should be undertaken on what is considered a "peak day" of activity, unless otherwise specified by the organisation commissioning the surveys, and this should be clearly displayed on the specification (for example "Typical weekday (Monday-Friday)", "Friday or Saturday", etc. Public and school holidays must always be avoided, apart from specific land use categories such as play centres, leisure parks, holiday accommodation and cinemas, where surveys on such days would be acceptable.
- 5.5.2. It is important that appropriate survey start and end times are clearly shown. All surveys should commence an hour before a site is opened (the exceptions being sites with 24-hour activity taking place) and should end an hour after a site closes (with the exception described in 5.5.4), with all peak activity at the site covered. Generally, a 12-hour count is usually enough, although durations can vary from around 8 hours up to 16 hours or even more, depending on individual site circumstances.



- 5.5.3. Examples of appropriate survey durations might be 0700-1900 for employment (0500-2100 for industrial estates), school and residential developments (apart from residential surveys in Greater London where we recommend an end time of 2100), 0700-2200 for colleges, 0700-2200 for food superstores (apart from Sundays), 1000-2400 for pub/restaurants, 1000-2400 at leisure parks (cinema with nightclub, bowling, etc.), and so on. Some quick and simple research will ensure that a survey duration does not miss out on any important peak activity at a site. TRICS does not want to issue strict guidance on survey days and durations, with survey organisers needing to apply common sense and decide these times relevant to individual site circumstances.
- 5.5.4. A TRICS survey must start and end on the same calendar day, as surveys starting and ending on different days would be incompatible with how the TRICS trip rate filtering process operates. If a 24-hour survey is required it must start at 0000 and end at 2400 on the same day. If a site's closing time is after 2400 then the survey must end at 2400 in all cases.

5.6. Component 4: Total number of access points for all modes and vehicles

5.6.1. The total number of access points to be surveyed should be shown in the survey specification. This figure will either include all potential points at which the site can be accessed by any mode (for a survey covering the site's full boundary), or in the case of a full interview "front door" survey, the number of door accesses that are to be covered by enumerators (a site combining both boundary access points and door accesses to site buildings is also possible). Note that there could possibly be exceptions to this, depending on the layout of an individual site and the conditions of the survey, but the main rule is to ensure that the number covers all points where surveying is to take place. Underneath this figure, the total number of access points that can be used by vehicles (taken from the first total) should also be displayed.

5.7. Component 5: Total number of enumerators required at any one time

5.7.1. The total number of enumerators that will be required during the survey should then be stated. It is important to note that this does not equate to the total number of staff active on the day, but the total number required to be counting/interviewing at any one time.

5.8. Component 6: Type of survey required

5.8.1. As discussed earlier in this document (see 4.13), there are three types of survey at TRICS sites, these being "Fully Observational", "Part Observational", and "Full Interview". Although the specifics of sites can vary greatly, even within these three general groupings, the correct overall type should be identified in the survey specification.

5.9. Component 7: Identification of special survey conditions required

5.9.1. As discussed previously within this document, there are numerous potential special survey conditions that need to be considered when putting a survey specification together. The most common of these are the inclusion of off-site parking, the exclusion of on-site parking by non-site users, the exclusion of through-trips, and the requirement (or not) of a Servicing Vehicles count. These four conditions are listed on the standard survey specification form, and a "yes/no" indicator as to their inclusion in the specification should be given. Note that the inclusion of head counts should always be marked as "yes" for all surveys where interviews are included.



- 5.9.2. There may also be other special conditions apart from those mentioned above, and if this is the case details of these should also be clearly stated.
- 5.9.3. For specifically commissioned multi-modal surveys, other special conditions may include the requirement for "Journey Purpose" and "Origin/Destination" counts (see 4.16). These should be clearly stated as a clear and descriptive comment.
- 5.9.4. For surveys at primary and secondary schools there is an additional level of complexity to survey specifications (see 4.11 for details). An example of the format of a survey specification for a school is shown in Appendix G.

5.10. Component 8: Individual enumerator requirements

- 5.10.1. The instructions for each individual enumerator position should be clearly written in detail on the survey specification, firstly stating where the enumerator is to be located, and then listing the full count/interview instructions for that enumerator.
- 5.10.2. It may not always be the case that the enumerator is required to stand directly at a site access. In some specific cases an enumerator might be required to be positioned a certain way within an access, or between two or more separate access points (in cases where one enumerator could easily cover more than one access). The wording of the enumerator location should always be clear, and if required, supported by photographs.
- 5.10.3. The survey requirements of an individual enumerator should include the following:
 - (i) Direction(s) of trips to be recorded
 - (ii) Observational count types to be recorded (if applicable)
 - (iii) Details of interviews to be undertaken (if applicable)
 - (iv) Instructions on any head counts required (if applicable)
 - (v) Details of special survey conditions required (if applicable)
- 5.10.4. There are different possible elements of observations/interviews for each individual enumerator, which are summarised as follows:
 - Observations: Recording various modes of transport directly.
 - Non-vehicular mode interview splits: Where pedestrians/cyclists/scooter riders need to be split between all non-vehicular modes (including public transport users) through interview.
 - All-mode interviews: Where vehicles, vehicle occupants, cyclists (in some cases), scooter riders (in some cases), pedestrians and public transport users need to be identified through interview. In the case of vehicles, the type of vehicle also needs to be identified (from the 7 standard TRICS vehicle classifications), and whether or not the vehicle parked or was picking up/dropping off passengers (so that the appropriate number of arrivals and departures can be correctly recorded).
 - Identification and exclusion of through trips: Where people walk/cycle/scooter through the site without visiting it, this needs to be identified by interview and excluded accordingly.
 - Any other special conditions: To be included as appropriate.



5.10.5. It is recommended that the survey specification examples shown in Appendices B, C and D are used as general templates for specifications covering the 3 standard survey types ("Fully Observational", "Part Observational" and "Full Interview"). However, it should be noted that specifications can differ significantly in scale and complexity within each of these groupings, on a site-by-site basis, depending on individual circumstances, so the examples provided are intended to just provide general guidance in terms of the various formats of survey specifications. Appendices E and F relate to "town centre" and "embedded" interview exception sites (see 4.10) which require a slightly different interview approach. Appendices G and H provide examples of multi-modal specifications at primary and secondary schools (see 4.11), and Appendix I provides an example of a multi-modal survey in Greater London (see 4.17), with additional public transport sub-modes being included.

5.11. Component 9: Site photographs with descriptive headings

5.11.1. At the bottom of each individual survey specification, site photographs as taken during the initial site visit should be displayed, linked to the main text of the specification through an identification number. The photographs should be displayed to complement the specification's text, and to assist in the understanding of the specification should it be given to a third party.



6. Further Reading & Contact Details

- 6.1. The <u>TRICS Good Practice Guide</u> is a widely used document which provides useful guidance on the best approach to using the TRICS software. It is essential reading for both those producing TRICS trip rate calculations and for those tasked with auditing them. The latest version of this guidance is always contained within the Library module of the TRICS software and can be downloaded from our website at <u>www.trics.org</u>.
- 6.2. The Standardised Assessment Methodology (SAM) is the TRICS approach to monitoring travel plans at individual developments. This approach has been adopted by numerous organisations and local authorities throughout the UK. Details of the SAM process can also be found at www.trics.org where a document called <u>Guide to Commissioning a TRICS Standardised</u> <u>Assessment Methodology (SAM) Survey</u> is freely available to download. It should be noted that SAM surveys usually include an additional data section which provides details of a site's travel plan elements.
- 6.3. TRICS has produced a **Data Collection Note for Clients and Site Operators**, which is a comprehensive guidance note detailing the data that is required from a SAM survey client or a site operator to supplement the survey count data (which is necessary for a survey to be considered TRICS-compliant). This note includes full definitions on supplementary development, travel plan and parking information, broken down into individual data fields, and is designed to greatly assist in the understanding of TRICS data requirements by those who may not be familiar with the system. It is freely available upon request.
- 6.4. A similar note to the above, this time aimed at those undertaking TRICS surveys, has also been produced. The <u>Data Collection Note for Contractors</u> is also available upon request, providing guidance on the supplementary data on a site's local environment and surroundings, the collection of supporting public transport information, and the full set of definitions for survey count types. Used in conjunction with the note above, these two documents will cover all definitions of data fields within the TRICS database.
- 6.5. Any requests for further clarification on the TRICS survey methodology, or suggestions for additions or amendments for future editions of this note, should be directed to <u>Owen Edwards</u>, <u>Project Manager at TRICS Consortium Limited</u> (<u>owen.edwards@trics.org</u>).



APPENDIX A

TRICS Site Visit Forms 2023



TRICS – Multi Modal Site Visit Notes (2024 Programme)

REGION AND LAND USE TYPE		
Region		
	Code	Description
Main Land Use Category		
Land Use Sub-Category		
ADDRESS AND LOCATIO		
Name of site		
Street/Road name		
Area/District		
Town/City		
Location (main category)		
Location (sub-category)		
LOCAL SURROUNDINGS		
Developments local to site		
PARKING DETAILS		
Parking types within site		
Details of any parking restriction	ns	
Details of any parking charges		
Would non-site vehicles enter site?		
Is off-site parking relevant?		
Will off-site parking be observable?		
Parking restrictions outside site		
LOCAL PUBLIC TRANSPO	ORT	
Are there bus stops within the	site?	
	4:00	
Nearest external bus stop facili	ties	
Nearest train station facilities		
Nearest tram facilities		
Nearest metro/underground facilities		
SITE ACCESS POINTS		
Total number of access points		
Access points allowing vehicles	<u></u>	
Access points allowing vehicles	5	
Site used for "through-trips"?		



TYPE OF SURVEY REQUIR	RED	
Observational/Part-Observatior	nal/Full Interview	
Can servicing vehicles be ident		
Any unusual survey requiremer		
SITE DIAGRAM AND ADDI	TIONAL SITE NOTES	3
Site diagram giving basic overv		Additional survey notes
SURVEY COUNT SPECIFIC		
Total number of enumerators a	t any one time	
Total number of enumerators a ENUMERATOR POSITION	t any one time	
Total number of enumerators a ENUMERATOR POSITION Location of enumerator	t any one time	
Total number of enumerators a ENUMERATOR POSITION	t any one time	
Total number of enumerators a ENUMERATOR POSITION Location of enumerator	t any one time 1	
Total number of enumerators a ENUMERATOR POSITION Location of enumerator Count direction Interview direction	t any one time 1 Count Interview	
Total number of enumerators a ENUMERATOR POSITION Location of enumerator Count direction	t any one time 1 Count Interview	
Total number of enumerators a ENUMERATOR POSITION Location of enumerator Count direction Interview direction ENUMERATOR POSITION Location of enumerator	t any one time Count Interview 2	
Total number of enumerators a ENUMERATOR POSITION Location of enumerator Count direction Interview direction ENUMERATOR POSITION Location of enumerator Count direction	t any one time 1 Count Interview 2 Count Count	
Total number of enumerators a ENUMERATOR POSITION Location of enumerator Count direction Interview direction ENUMERATOR POSITION Location of enumerator	t any one time Count Interview 2	
Total number of enumerators a ENUMERATOR POSITION Location of enumerator Count direction Interview direction ENUMERATOR POSITION Location of enumerator Count direction Interview direction ENUMERATOR POSITION	t any one time 1 Count Interview 2 Count Interview Interview Interview	
Total number of enumerators a ENUMERATOR POSITION Location of enumerator Count direction Interview direction ENUMERATOR POSITION Location of enumerator Count direction Interview direction Interview direction	t any one time 1 Count Interview 2 Count Interview Interview Interview	
Total number of enumerators a ENUMERATOR POSITION Location of enumerator Count direction Interview direction ENUMERATOR POSITION Location of enumerator Count direction Interview direction ENUMERATOR POSITION	t any one time 1 Count Interview 2 Count Interview Interview Interview	
Total number of enumerators a ENUMERATOR POSITION Location of enumerator Count direction Interview direction ENUMERATOR POSITION Location of enumerator Count direction Interview direction ENUMERATOR POSITION Location of enumerator	t any one time	
Total number of enumerators a ENUMERATOR POSITION Location of enumerator Count direction Interview direction ENUMERATOR POSITION Location of enumerator Count direction Interview direction ENUMERATOR POSITION Location of enumerator Count direction Count direction	t any one time 1 Count Interview 2 Count Interview 3 Count Interview Interview Interview Interview Interview	
Total number of enumerators a ENUMERATOR POSITION Location of enumerator Count direction Interview direction ENUMERATOR POSITION Location of enumerator Count direction Interview direction ENUMERATOR POSITION Location of enumerator Count direction Interview direction ENUMERATOR POSITION Location of enumerator Location of enumerator	t any one time	
Total number of enumerators a ENUMERATOR POSITION Location of enumerator Count direction Interview direction ENUMERATOR POSITION Location of enumerator Count direction Interview direction ENUMERATOR POSITION Location of enumerator Count direction Interview direction ENUMERATOR POSITION Location of enumerator Count direction ENUMERATOR POSITION ENUMERATOR POSITION	t any one time 1 Count Interview 2 Count Interview 3 Count Interview Interview Interview Interview Interview	



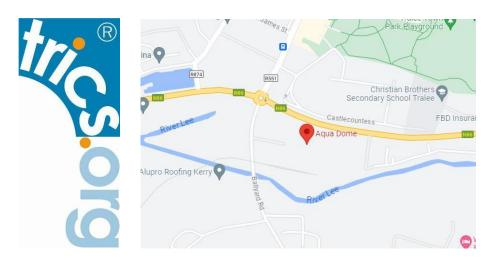
Interview direction	Interview			
ENUMERATOR POSITION 5				
Location of enumerator				
Count direction	Count			
Interview direction	Interview			
ENUMERATOR POSITION 6				
Location of enumerator				
Count direction	Count			
Interview direction	Interview			
ENUMERATOR POSITION 7	ENUMERATOR POSITION 7			
Location of enumerator				
Count direction	Count			
Interview direction	Interview			
ENUMERATOR POSITION 8, 9, 10, 11, etc				
Add further enumerators as required.	-,,			
SITE CONTACT DETAILS AND P	ERMISSION			
Permission obtained in principle?				
Site contact name				
Telephone number				
Email address				



APPENDIX B

Example of a Fully Observational Survey Specification





TRICS® Multi-Modal Survey Specification 2024

Region 14: Munster

Specification Code:.....

Land Use & Location

TRICS _® land use	07/C (Leisure Centre)
Site name:	Aqua Dome
Street/Road name:	Ballyard Road
Area/District:	Ballyard
Town/City:	Tralee
Postcode:	n/a
Google Ref:	52.26355, -9.70991

Survey Day, Duration & Type

Survey day:Typical Weekday (Monday-Friday)Survey period:0600-2200Total access points:2Vehicular access points:1Enumerator positions:3Survey type:Observational **See note at the end of this document regarding the use of video equipment

Special Survey Conditions

Off-site parking to be included in survey:	No
Exclusion of parking at site for non-site purposes necessary:	No
Exclusion of through trips necessary:	No
Head counts required to factor up interview sample:	No
Servicing Vehicles count to be included:	Yes
Any other special conditions (specified below):	No



Enumerator Position 1

Position of Enumerator	By the vehicle access (Photograph 1).
Vehicles Count	Record all vehicles entering the site. Vehicles should be
	broken down into the 7 standard classifications (car,
	motorcycle, taxi, light goods vehicle, public service vehicle,
	OGV1, OGV2).
Vehicle Occupants Count	Record all vehicle occupants entering the site. NOTE: This
	enumerator should exclude all drivers of vehicles
	dropping off/picking up passengers at the site, if this can
	be observed.
Cycles Count	Record all pedal cycles entering the site at this access.
Scooters Count	Record all scooters entering the site at this access.
Servicing Vehicles Count	In addition to the standard vehicles count (which should
	include all vehicles), separately record vehicles arriving at the
	site to service it, split by the car, light goods vehicle, OGV(1),
	OGV(2) and motorcycle categories. Examples of servicing
	vehicles include delivery vehicles, refuse and recycling lorries,
	utility company vehicles, couriers, fast food deliveries, building
	and repairs vehicles, plumbers and maintenance vehicles, etc.
Pedestrians Count	All people that walk into the site at this access should be
	recorded as pedestrian arrivals.
Special Conditions	None

Enumerator Position 2

Position of Enumerator	By the vehicle access (Photograph 1).	
Vehicles Count	Record all vehicles exiting the site. Vehicles should be broken	
	down into the 7 standard classifications (car, motorcycle, taxi,	
	light goods vehicle, public service vehicle, OGV1, OGV2).	
Vehicle Occupants Count	Record all vehicle occupants exiting the site. NOTE: This	
	enumerator should exclude all drivers of vehicles	
	dropping off/picking up passengers at the site, if this can	
	be observed.	
Cycles Count	Record all pedal cycles exiting the site at this access.	
Scooters Count	Record all scooters exiting the site at this access.	
Servicing Vehicles Count	In addition to the standard vehicles count (which should	
	include all vehicles), separately record vehicles departing from	
	the site having serviced it, split by the car, light goods vehicle,	
	OGV(1), OGV(2) and motorcycle categories. Examples of	
	servicing vehicles include delivery vehicles, refuse and	
	recycling lorries, utility company vehicles, couriers, fast food	
	deliveries, building and repairs vehicles, plumbers and	
	maintenance vehicles, etc.	
Pedestrians Count	All people that walk out of the site at this access should be	
	recorded as pedestrian departures.	
Special Conditions	None	

Enumerator Position 3

Position of Enumerator	By the pedestrian access at the front corner of the site (Photograph 2).
Cycles Count	Record all pedal cycles entering and exiting the site at this access.
Scooters Count	Record all scooters entering and exiting the site at this access.
Pedestrians Count	All people that walk into the site at this access should be recorded as pedestrian arrivals.



	All people that walk out of the site at this access should be recorded as pedestrian departures.
Special Conditions	None

Photograph 1



Vehicle access.

Photograph 2



Pedestrian access at front corner of site.



Use of Cameras in TRICS Surveys

If Video equipment is being used as part of the TRICS Survey, it is the responsibility of the Survey Company to attain permission from the client before the survey is undertaken, stating the reasons why the use of video is required. Permission might also be required from the Local Highway Authority if equipment is being mounted on street furniture. Adequate signage in the vicinity of the video recording equipment needs to be provided to notify individuals of surveillance information processing, the signs should also state people's rights of access to recordings/images of themselves. Video equipment should only be placed in areas required for the purposes of the survey and should have consideration to the privacy of the general public, the survey company should undertake a Privacy Impact Assessment (PIA) to ensure that all cameras serve a legitimate purpose for the undertaking of the survey company prior to the survey being undertaken.

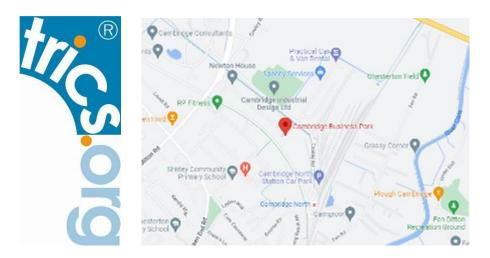
The video footage should only be used for the purposes of the survey being undertaken and should use as low resolution as possible for the purpose of the survey to ensure that recognition of facial features is minimised, video records should not contain any audio content. Once completed the video files should be securely stored in compliance with General Data Protection Regulations and access restricted to authorised personnel only. The video files should be deleted once the survey data has been fully validated by TRICS Consortium Limited.



APPENDIX C

Example of a Part Observational Survey Specification





TRICS® Multi-Modal Survey Specification 2024

Region 4: East Anglia

Specification Code:.....

Land Use & Location

TRICS® land use	02/B (Business Park)
Site name:	Cambridge Business Park
Street/Road name: `	Cowley Park
Area/District:	
Taura /Citur	Combridge
Town/City:	Cambridge
Postcode:	CB4 0WZ

Survey Day, Duration & Type

Survey day:Typical Weekday (Monday-Friday)Survey period:0700-1900Total access points:2Vehicular access points:1Enumerator positions:3Survey type:Part-Observational (counts* + interviews)*See note at the end of this document regarding the use of video equipment

Special Survey Conditions

Off-site parking to be included in survey:	No
Exclusion of parking at site for non-site purposes necessary:	No
Exclusion of through trips necessary:	No
Head counts required to factor up interview sample:	Yes
Servicing Vehicles count to be included	No
Any other special conditions (specified below):	No



Position of Enumerator	By the vehicle access (Photograph 1).
Vehicles Count	Record all vehicles entering the site. Vehicles should be
	broken down into the 7 standard classifications (car,
	motorcycle, taxi, light goods vehicle, public service vehicle,
	OGV1, OGV2).
Vehicle Occupants Count	Record all vehicle occupants entering the site. NOTE: This
	enumerator should exclude all drivers of vehicles picking
	up/dropping off people at the site, if this can be observed.
Cycles Count	Record all pedal cycles entering the site at this access.
Scooters Count	Record all scooters entering the site at this access.
Head Count (Inbound)	Record all people walking into the site at this access as an
	inbound head count. This head count is to be used to factor up
	the inbound interview sample at this access to 100%.
Pedestrian/Public	All people that walk into the site at this access should be
Transport User Interviews	asked the following question:
	"For this particular journey, has your main method of transport
	(by distance) been walking, bus or train?"
	If the answer is "walking" then record as a pedestrian arrival.
	If the answer is "bus" then record as a bus passenger arrival.
	If the answer is "train" then record as a train passenger arrival.
	All people that walk out of the site at this access should be
	asked the following question:
	<i>"For this particular journey, will your main method of transport (by distance) be walking, bus or train?"</i>
	If the answer is "walking" then record as a pedestrian
	departure.
	If the answer is "bus" then record as a bus passenger
	departure.
	If the answer is "train" then record as a train passenger
	departure.
	NOTE: This enumerator should take care to ensure that
	the correct modes and numbers are recorded when
	groups of people arrive at and depart from the site
	together.
Special Conditions	None

Position of Enumerator	By the vehicle access (Photograph 1).
Vehicles Count	Record all vehicles exiting the site. Vehicles should be broken down into the 7 standard classifications (car, motorcycle, taxi, light goods vehicle, public service vehicle, OGV1, OGV2).
Vehicle Occupants Count	Record all vehicle occupants exiting the site. NOTE: This enumerator should exclude all drivers of vehicles picking up/dropping off people at the site, if this can be observed.
Cycles Count	Record all pedal cycles exiting the site at this access.
Scooters Count	Record all scooters exiting the site at this access.
Head Count (Outbound)	Record all people walking out of the site at this access as an outbound head count. This head count is to be used to factor up the outbound interview sample at this access to 100%.
Pedestrian/Public Transport User Interviews	All people that walk into the site at this access should be asked the following question: <i>"For this particular journey, has your main method of transport</i> <i>(by distance) been walking, bus or train?"</i> If the answer is <i>"walking"</i> then record as a pedestrian arrival.



	If the answer is "bus" then record as a bus passenger arrival. If the answer is "train" then record as a train passenger arrival.
	All people that walk out of the site at this access should be asked the following question:
	"For this particular journey, will your main method of transport
	(by distance) be walking, bus or train?" If the answer is "walking" then record as a pedestrian
	departure. If the answer is "bus" then record as a bus passenger
	departure.
	If the answer is "train" then record as a train passenger departure.
	NOTE: This enumerator should take care to ensure that the correct modes and numbers are recorded when
	groups of people arrive at and depart from the site together.
Special Conditions	None

Position of Enumerator	By the pedestrian access (Photograph 2).
Cycles Count	Record all pedal cycles entering and exiting the site at this
	access.
Scooters Count	Record all scooters entering and exiting the site at this access.
Head Counts	Record all people walking into and out of the site at this
	access as separate inbound and outbound head counts.
	These head counts are to be used to factor up the inbound
	and outbound interview samples at this access to 100%.
Pedestrian/Public	All people that walk into the site at this access should be
Transport User Interviews	asked the following question:
	"For this particular journey, has your main method of transport
	(by distance) been walking, bus or train?"
	If the answer is "walking" then record as a pedestrian arrival.
	If the answer is "bus" then record as a bus passenger arrival. If the answer is "train" then record as a train passenger arrival.
	n the answer is train them record as a train passenger arrival.
	All people that walk out of the site at this access should be
	asked the following question:
	"For this particular journey, will your main method of transport
	(by distance) be walking, bus or train?"
	If the answer is "walking" then record as a pedestrian
	departure.
	If the answer is "bus" then record as a bus passenger
	departure.
	If the answer is "train" then record as a train passenger
	departure.
	NOTE: This enumerator should take care to ensure that
	the correct modes and numbers are recorded when
	groups of people arrive at and depart from the site
	together.
Special Conditions	None



Photograph 1



Vehicle access.

Photograph 2



Pedestrian access.

TRICS Multi-Modal Methodology 2024



Use of Cameras in TRICS Surveys

If Video equipment is being used as part of the TRICS Survey, it is the responsibility of the Survey Company to attain permission from the client before the survey is undertaken, stating the reasons why the use of video is required. Permission might also be required from the Local Highway Authority if equipment is being mounted on street furniture. Adequate signage in the vicinity of the video recording equipment needs to be provided to notify individuals of surveillance information processing, the signs should also state people's rights of access to recordings/images of themselves. Video equipment should only be placed in areas required for the purposes of the survey and should have consideration to the privacy of the general public, the survey company should undertake a Privacy Impact Assessment (PIA) to ensure that all cameras serve a legitimate purpose for the undertaking of the survey company prior to the survey being undertaken.

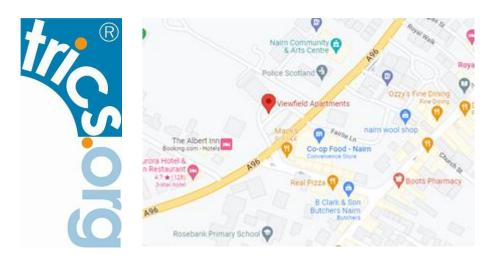
The video footage should only be used for the purposes of the survey being undertaken and should use as low resolution as possible for the purpose of the survey to ensure that recognition of facial features is minimised, video records should not contain any audio content. Once completed the video files should be securely stored in compliance with General Data Protection Regulations and access restricted to authorised personnel only. The video files should be deleted once the survey data has been fully validated by TRICS Consortium Limited.



APPENDIX D

Example of a Full Interview Survey Specification





TRICS® Multi-Modal Survey Specification 2024

Region 11: Scotland

Specification Code:.....

Land Use & Location

TRICS _® land use
Site name:
Street/Road name:
Area/District:
Town/City:
Postcode:
Google Ref:

03/C (Flats Privately Owned) Viewfield Apartments King Street Nairn IV12 4AZ 57.58511, -3.87219

Survey Day, Duration & Type

Survey day:Typical Weekday (Monday-Friday)Survey period:0700-1900Total access points:1Vehicular access points:0Enumerator positions:2Survey type:Full Interview **See note at the end of this document regarding the use of video equipment

Special Survey Conditions

Off-site parking to be included in survey:	Yes
Exclusion of parking at site for non-site purposes necessary:	No
Exclusion of through trips necessary:	No
Head counts required to factor up interview sample:	Yes
Servicing Vehicles count to be included	No
Any other special conditions (specified below):	No



Position of Enumerator	By the front door to the site building (Photograph 1).
Head Count (Inbound)	Record all people walking into the site building as an inbound
	head count. This head count is to be used to factor up the
	inbound interview sample at this site to 100%.
All Mode Interviews	All people that walk into the site building should be asked the
(Inbound)	following question:
	"For this particular journey, which of the following has been
	your main method of transport (by distance)?
	Vehicle
	Walking
	Cycle
	Scooter
	• Bus
	• Train"
	If the answer is "vehicle" then the type of vehicle needs to be
	determined by interview (one of the 7 standard classifications
	of car, motorcycle, taxi, light goods vehicle, public service
	vehicle, OGV1, OGV2). The following question will then need
	to be asked:
	"Have you parked, or were you dropped off?"
	If the answer is "parked" then record the vehicle as a vehicle
	arrival, and also record the appropriate number of vehicle
	occupant arrivals.
	If the answer is "dropped off" then record the vehicle as both
	an arrival and a departure, and record the appropriate number
	of vehicle occupant arrivals. If the answer is "walking" then record as a pedestrian arrival.
	If the answer is "cycle" then record as a pedal cycle arrival.
	If the answer is "scooter" then record as a scooter arrival.
	If the answer is "bus" then record as a bus passenger arrival.
	If the answer is "train" then record as a train passenger arrival.
	NOTE: This enumerator should take care to ensure that
	the correct modes and numbers are recorded when
	groups of people arrive at the site together.
All Mode Interviews	All people that walk out of the site building should be asked
(Outbound)	the following question:
	"For this particular journey, which of the following will be your
	main method of transport (by distance)?
	Vehicle
	Walking
	Cycle
	Scooter
	• Bus
	• Train"
	If the answer is "vehicle" then the type of vehicle needs to be
	determined by interview (one of the 7 standard classifications
	of car, motorcycle, taxi, light goods vehicle, public service
	vehicle, OGV1, OGV2). The following question will then need
	to be asked:
	"Have you parked, or are you being picked up?"
	If the answer is "parked" then record the vehicle as a vehicle
	departure, and also record the appropriate number of vehicle
	occupant departures.
	If the answer is "picked up" then record the vehicle as both an
	arrival and a departure, and record the appropriate number of
	vehicle occupant departures.



	If the answer is "walking" then record as a pedestrian departure.
	If the answer is "cycle" then record as a pedal cycle departure. If the answer is "scooter" then record as a scooter departure.
	If the answer is "bus" then record as a bus passenger departure.
	If the answer is "train" then record as a train passenger departure.
	NOTE: This enumerator should take care to ensure that the correct modes and numbers are recorded when
	groups of people depart from the site together.
Special Conditions	None

Position of Enumerator	By the front door to the site building (Photograph 1).
Head Count (Outbound)	Record all people walking out of the site building as an
	outbound head count. This head count is to be used to factor
	up the outbound interview sample at this site to 100%.
All Mode Interviews	All people that walk into the site building should be asked the
(Inbound)	following question:
	"For this particular journey, which of the following has been
	your main method of transport (by distance)?
	Vehicle
	Walking
	Cycle
	Scooter
	• Bus
	• Train"
	If the answer is "vehicle" then the type of vehicle needs to be
	determined by interview (one of the 7 standard classifications
	of car, motorcycle, taxi, light goods vehicle, public service
	vehicle, OGV1, OGV2). The following question will then need
	to be asked:
	"Have you parked, or were you dropped off?"
	If the answer is "parked" then record the vehicle as a vehicle arrival, and also record the appropriate number of vehicle
	occupant arrivals.
	If the answer is "dropped off" then record the vehicle as both
	an arrival and a departure, and record the appropriate number
	of vehicle occupant arrivals.
	If the answer is "walking" then record as a pedestrian arrival. If the answer is "cycle" then record as a pedal cycle arrival.
	If the answer is "scooter" then record as a scooter arrival.
	If the answer is "bus" then record as a bus passenger arrival.
	If the answer is "train" then record as a train passenger arrival.
	NOTE: This enumerator should take care to ensure that
	the correct modes and numbers are recorded when
	groups of people arrive at the site together.
All Mode Interviews	All people that walk out of the site building should be asked
(Outbound)	the following question:
	"For this particular journey, which of the following will be your
	main method of transport (by distance)?
	Vehicle
	Walking
	• Cycle
	Scooter
	• Bus

TRICS Multi-Modal Methodology 2024



	• Train"
	If the answer is "vehicle" then the type of vehicle needs to be
	determined by interview (one of the 7 standard classifications
	of car, motorcycle, taxi, light goods vehicle, public service
	vehicle, OGV1, OGV2). The following question will then need
	to be asked:
	"Have you parked, or are you being picked up?"
	If the answer is "parked" then record the vehicle as a vehicle
	•
	departure, and also record the appropriate number of vehicle
	occupant departures.
	If the answer is "picked up" then record the vehicle as both an
	arrival and a departure, and record the appropriate number of
	vehicle occupant departures.
	If the answer is "walking" then record as a pedestrian
	departure.
	If the answer is "cycle" then record as a pedal cycle departure.
	If the answer is "scooter" then record as a scooter departure.
	If the answer is "bus" then record as a bus passenger
	departure.
	If the answer is "train" then record as a train passenger
	departure.
	NOTE: This enumerator should take care to ensure that
	the correct modes and numbers are recorded when
	groups of people depart from the site together.
Special Conditions	None
opecial conditions	

Photograph 1



Front door access to the site building (left edge of photo at rear).



Use of Cameras in TRICS Surveys

If Video equipment is being used as part of the TRICS Survey, it is the responsibility of the Survey Company to attain permission from the client before the survey is undertaken, stating the reasons why the use of video is required. Permission might also be required from the Local Highway Authority if equipment is being mounted on street furniture. Adequate signage in the vicinity of the video recording equipment needs to be provided to notify individuals of surveillance information processing, the signs should also state people's rights of access to recordings/images of themselves. Video equipment should only be placed in areas required for the purposes of the survey and should have consideration to the privacy of the general public, the survey company should undertake a Privacy Impact Assessment (PIA) to ensure that all cameras serve a legitimate purpose for the undertaking of the survey company prior to the survey being undertaken.

The video footage should only be used for the purposes of the survey being undertaken and should use as low resolution as possible for the purpose of the survey to ensure that recognition of facial features is minimised, video records should not contain any audio content. Once completed the video files should be securely stored in compliance with General Data Protection Regulations and access restricted to authorised personnel only. The video files should be deleted once the survey data has been fully validated by TRICS Consortium Limited.



APPENDIX E

Example of a "Town Centre Exception" Survey Specification





TRICS® Multi-Modal Survey Specification 2024

Region 8: North West

Specification Code:.....

Land Use & Location

TRICS[®] Land Use Site Name Street or Road Name Area or District Town or City Postcode Google Reference 16/B (Mixed Use) Morrisons Market Kitchen Piccadilly Piccadilly Manchester M1 1LU 53.48155, -2.23663

Survey Day, Duration & Type

Survey DayAny Day (except Sunday)Survey Period0600-2200Total Access Points1Vehicular Access Points0Enumerator Positions2Survey TypeFull Interview**See note at the end of this document regarding the use of video equipment

Special Survey Conditions

Off-site parking to be included in the survey?	Yes
Exclusion of parking at site for non-site purposes necessary?	No
Exclusion of through trips necessary?	No
Head counts required to factor up interview sample?	Yes
Servicing Vehicles counts to be included?	No
Any other special conditions? (specified below)	Yes

A record of all delivery vehicles at the site throughout the duration of the survey should be obtained from the site operator and included in the Total Vehicles and Vehicle Occupants counts accordingly.



Position of EnumeratorBy the front door to the site building (Photograph 1).Head Count (Inbound)Record all people walking into the site building as an inbound head count. This head count should be used to factor up the inbound interview sample at this site to 100%.All Mode Interviews (Inbound)All people walking into the site building should be asked the following question: "Have you walked, cycled or scootered here from your home, place of work or study?" If the answer is "yes" then record as a pedestrian arrival, a pedal cycle arrival or a scooter arrival. If the answer is "no" then ask the following question: "Have you just arrived in the local area?" If the answer is "no" then ask the following question: "Have you just arrival or a scooter arrival. If the answer is "yes" then record as a pedestrian arrival, a pedal cycle arrival or a scooter arrival. If the answer is "no" then ask the following question: "Have you just arrived in the local area?" If the answer is "no" then ask the following question: "Hor this particular journey, which of the following has been your main method of transport by distance? • Vehicle
All Mode Interviews (Inbound)All people walking into the site building should be asked the following question: "Have you walked, cycled or scootered here from your home, place of work or study?" If the answer is "yes" then record as a pedestrian arrival, a pedal cycle arrival or a scooter arrival. If the answer is "no" then ask the following question: "Have you just arrived in the local area?" If the answer is "no" then record as a pedestrian arrival, a pedal cycle arrival or a scooter arrival. If the answer is "no" then record as a pedestrian arrival, a pedal cycle arrival or a scooter arrival. If the answer is "no" then record as a pedestrian arrival, a pedal cycle arrival or a scooter arrival. If the answer is "no" then ask the following question: "For this particular journey, which of the following has been your main method of transport by distance?
All Mode Interviews (Inbound)All people walking into the site building should be asked the following question: "Have you walked, cycled or scootered here from your home, place of work or study?" If the answer is "yes" then record as a pedestrian arrival, a pedal cycle arrival or a scooter arrival. If the answer is "no" then ask the following question: "Have you just arrived in the local area?" If the answer is "no" then record as a pedestrian arrival, a pedal cycle arrival or a scooter arrival. If the answer is "no" then record as a pedestrian arrival, a pedal cycle arrived in the local area?" If the answer is "no" then ask the following question: "Have you just arrived or a scooter arrival. If the answer is "yes" then ask the following question: "For this particular journey, which of the following has been your main method of transport by distance?
(Inbound) following question: <i>"Have you walked, cycled or scootered here from your home, place of work or study?"</i> If the answer is "yes" then record as a pedestrian arrival, a pedal cycle arrival or a scooter arrival. If the answer is "no" then ask the following question: <i>"Have you just arrived in the local area?"</i> If the answer is "no" then record as a pedestrian arrival, a pedal cycle arrival or a scooter arrival. If the answer is "no" then record as a pedestrian arrival, a pedal cycle arrival or a scooter arrival. If the answer is "no" then record as a pedestrian arrival, a pedal cycle arrival or a scooter arrival. If the answer is "yes" then ask the following question: <i>"For this particular journey, which of the following has been your main method of transport by distance?</i>
 <i>"Have you walked, cycled or scootered here from your home, place of work or study?"</i> If the answer is "yes" then record as a pedestrian arrival, a pedal cycle arrival or a scooter arrival. If the answer is "no" then ask the following question: <i>"Have you just arrived in the local area?"</i> If the answer is "no" then record as a pedestrian arrival, a pedal cycle arrival or a scooter arrival. If the answer is "no" then record as a pedestrian arrival, a pedal cycle arrived in the local area?" If the answer is "no" then ask the following question: <i>"For this particular journey, which of the following has been your main method of transport by distance?</i>
place of work or study?" If the answer is "yes" then record as a pedestrian arrival, a pedal cycle arrival or a scooter arrival. If the answer is "no" then ask the following question: <i>"Have you just arrived in the local area?"</i> If the answer is "no" then record as a pedestrian arrival, a pedal cycle arrival or a scooter arrival. If the answer is "yes" then ask the following question: <i>"For this particular journey, which of the following has been your main method of transport by distance?</i>
If the answer is "yes" then record as a pedestrian arrival, a pedal cycle arrival or a scooter arrival. If the answer is "no" then ask the following question: <i>"Have you just arrived in the local area?"</i> If the answer is "no" then record as a pedestrian arrival, a pedal cycle arrival or a scooter arrival. If the answer is "yes" then ask the following question: <i>"For this particular journey, which of the following has been your main method of transport by distance?</i>
 pedal cycle arrival or a scooter arrival. If the answer is "no" then ask the following question: <i>"Have you just arrived in the local area?"</i> If the answer is "no" then record as a pedestrian arrival, a pedal cycle arrival or a scooter arrival. If the answer is "yes" then ask the following question: <i>"For this particular journey, which of the following has been your main method of transport by distance?</i>
If the answer is "no" then ask the following question: <i>"Have you just arrived in the local area?"</i> If the answer is "no" then record as a pedestrian arrival, a pedal cycle arrival or a scooter arrival. If the answer is "yes" then ask the following question: <i>"For this particular journey, which of the following has been</i> <i>your main method of transport by distance?</i>
<i>"Have you just arrived in the local area?"</i> If the answer is "no" then record as a pedestrian arrival, a pedal cycle arrival or a scooter arrival. If the answer is "yes" then ask the following question: <i>"For this particular journey, which of the following has been your main method of transport by distance?</i>
If the answer is "no" then record as a pedestrian arrival, a pedal cycle arrival or a scooter arrival. If the answer is "yes" then ask the following question: <i>"For this particular journey, which of the following has been your main method of transport by distance?</i>
pedal cycle arrival or a scooter arrival. If the answer is "yes" then ask the following question: <i>"For this particular journey, which of the following has been</i> <i>your main method of transport by distance?</i>
If the answer is "yes" then ask the following question: "For this particular journey, which of the following has been your main method of transport by distance?
"For this particular journey, which of the following has been your main method of transport by distance?
your main method of transport by distance?
Walking
Cycle
Scooter
Bus or Tram
Train"
If the answer is "vehicle" then the type of vehicle needs to be
determined by interview (one of the 7 standard classifications
of car, motorcycle, taxi, light goods vehicle, public service
vehicle, OGV1, OGV2). The following question will then need
to be asked:
"Have you parked, or were you dropped off?"
If the answer is "parked" then record the vehicle as a vehicle
arrival, and also record the appropriate number of vehicle
occupant arrivals. If the answer is "dropped off" then record the vehicle as both
an arrival and a departure and record the appropriate number
of vehicle occupant arrivals.
If the answer is "walking" then record as a pedestrian arrival.
If the answer is "cycle" then record as a pedal cycle arrival.
If the answer is "scooter" then record as a scooter arrival.
If the answer is "bus or tram" then record as a bus/tram
passenger arrival.
If the answer is "train" then record as a train passenger arriva
NOTE: This enumerator should take care to ensure the
correct modes and numbers are recorded when groups of
people arrive at the site together.
All Mode Interviews All people walking out of the site building should be asked the following question:
"Are you walking, cycling or scootering to your home, place o
work or study?"
If the answer is "yes" then record as a pedestrian departure, a
pedal cycle departure or a scooter departure.
If the answer is "no" then ask the following question:
"Are you just departing from the local area?"
If the answer is "no" then record as a pedestrian departure, a
pedal cycle departure or a scooter departure.
If the answer is "yes" then ask the following question:
"For this particular journey, which of the following will be your
main method of transport by distance?



	Vehicle
	Walking
	Cycle
	Scooter
	Bus or Tram
	• Train"
	If the answer is "vehicle" then the type of vehicle needs to be determined by interview (one of the 7 standard classifications of car, motorcycle, taxi, light goods vehicle, public service vehicle, OGV1, OGV2). The following question will then need to be asked:
	"Have you parked, or are you being picked up?"
	If the answer is "parked" then record the vehicle as a vehicle departure and also record the appropriate number of vehicle occupant departures.
	If the answer is "picked up" then record the vehicle as both an arrival and a departure and record the appropriate number of vehicle occupant departures.
	If the answer is "walking" then record as a pedestrian departure.
	If the answer is "cycle" then record as a pedal cycle departure. If the answer is "scooter" then record as a scooter departure. If the answer is "bus or tram" then record as a bus/tram
	passenger departure.
	If the answer is "train" then record as a train passenger
	departure.
	NOTE: This enumerator should take care to ensure the
	correct modes and numbers are recorded when groups of people depart from the site together.
Special Conditions	None
Special Conditions	None

Position of Enumerator	By the front door to the site building (Photograph 1).
Head Count (Outbound)	Record all people walking out of the site building as an
	outbound head count. This head count should be used to
	factor up the outbound interview sample at this site to 100%.
All Mode Interviews	All people walking into the site building should be asked the
(Inbound)	following question:
	"Have you walked, cycled or scootered here from your home, place of work or study?"
	If the answer is "yes" then record as a pedestrian arrival, a
	pedal cycle arrival or a scooter arrival.
	If the answer is "no" then ask the following question:
	"Have you just arrived in the local area?"
	If the answer is "no" then record as a pedestrian arrival, a
	pedal cycle arrival or a scooter arrival.
	If the answer is "yes" then ask the following question:
	"For this particular journey, which of the following has been
	your main method of transport by distance?
	Vehicle
	Walking
	Cycle
	Scooter
	Bus or Tram
	• Train"
	If the answer is "vehicle" then the type of vehicle needs to be
	determined by interview (one of the 7 standard classifications

TRICS Multi-Modal Methodology 2024



	of car, motorcycle, taxi, light goods vehicle, public service vehicle, OGV1, OGV2). The following question will then need
	to be asked:
	"Have you parked, or were you dropped off?"
	If the answer is "parked" then record the vehicle as a vehicle
	arrival, and also record the appropriate number of vehicle
	occupant arrivals.
	If the answer is "dropped off" then record the vehicle as both
	an arrival and a departure and record the appropriate number
	of vehicle occupant arrivals.
	If the answer is "walking" then record as a pedestrian arrival.
	If the answer is "cycle" then record as a pedal cycle arrival.
	If the answer is "scooter" then record as a scooter arrival.
	If the answer is "bus or tram" then record as a scooler annual.
	passenger arrival.
	If the answer is "train" then record as a train passenger arrival.
	NOTE: This enumerator should take care to ensure the
	correct modes and numbers are recorded when groups of
	people arrive at the site together.
All Mode Interviews	All people walking out of the site building should be asked the
(Outbound)	following question:
	"Are you walking, cycling or scootering to your home, place of
	work or study?"
	If the answer is "yes" then record as a pedestrian departure, a
	pedal cycle departure or a scooter departure.
	If the answer is "no" then ask the following question:
	"Are you just departing from the local area?"
	If the answer is "no" then record as a pedestrian departure, a
	pedal cycle departure or a scooter departure.
	If the answer is "yes" then ask the following question:
	"For this particular journey, which of the following will be your
	main method of transport by distance?
	Vehicle
	Walking
	Cycle
	Scooter
	Bus or Tram
	• Train"
	If the answer is "vehicle" then the type of vehicle needs to be
	determined by interview (one of the 7 standard classifications
	of car, motorcycle, taxi, light goods vehicle, public service
	vehicle, OGV1, OGV2). The following question will then need
	to be asked:
	"Have you parked, or are you being picked up?"
	If the answer is "parked" then record the vehicle as a vehicle
	departure and also record the appropriate number of vehicle
	occupant departures.
	If the answer is "picked up" then record the vehicle as both an
	arrival and a departure and record the appropriate number of
	vehicle occupant departures.
	If the answer is "walking" then record as a pedestrian
	departure.
	If the answer is "cycle" then record as a pedal cycle departure.
	If the answer is "scooter" then record as a scooter departure.
	If the answer is "bus or tram" then record as a bus/tram
	passenger departure.
	If the answer is "train" then record as a train passenger
	departure.



Special Conditions

NOTE: This enumerator should take care to ensure the correct modes and numbers are recorded when groups of people depart from the site together. None

Photograph 1



Front door access

Use of Cameras in TRICS Surveys

If video equipment is being used as part of the TRICS Survey, it is the responsibility of the Survey Company to attain permission from the client before the survey is undertaken, stating the reasons why the use of video is required. Permission might also be required from the Local Highway Authority if equipment is being mounted on street furniture. Adequate signage in the vicinity of the video recording equipment needs to be provided to notify individuals of surveillance information processing, the signs should also state people's rights of access to recordings/images of themselves. Video equipment should only be placed in areas required for the purposes of the survey and should have consideration to the privacy of the general public, the survey company should undertake a Privacy Impact Assessment (PIA) to ensure all cameras serve a legitimate purpose for the undertaking of the specific transportation survey. All camera locations will be agreed, in writing, between the site operator and the survey company prior to the survey being undertaken.

The video footage should only be used for the purposes of the survey being undertaken and should use as low resolution as possible for the purpose of the survey to ensure recognition of facial features is minimised, video records should not contain any audio content. Once completed the video files should be securely stored in compliance with General Data Protection Regulations and access restricted to authorised personnel only. The video files should be deleted once the survey data has been fully validated by TRICS Consortium Ltd.

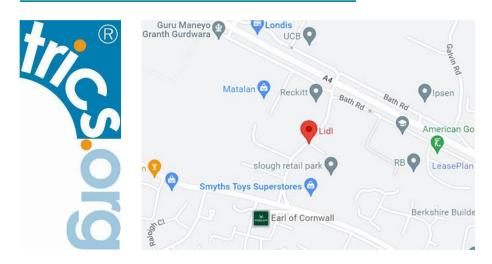


APPENDIX F

Example of a "Embedded Exception" Survey Specification

TRICS Multi-Modal Methodology 2024





TRICS® Multi-Modal Survey Specification 2024

Region 2: South East

Specification Code:

Land Use & Location

TRICS _® Land Use	01/C (Discount Food Store)
Site Name	Lidl
Street or Road Name	Bath Road
Area or District	Slough Retail Park
Town or City	Slough
Postcode	SL1 5AL
Google Reference	51.51295, -0.62187

Survey Day, Duration & Type

Survey DayTypical Weekday (Monday-Friday)Survey Period0700-2300Total Access Points1Vehicular Access Points0Enumerator Positions3Survey TypeFull Interview **See note at the end of this document regarding the use of video equipment

Special Survey Conditions

Off-site parking to be included in survey?	Yes
Exclusion of parking at site for non-site purposes necessary?	Yes
Exclusion of through trips necessary?	No
Head counts required to factor up interview sample?	Yes
Servicing Vehicles counts to be included?	No
Any other special conditions? (specified below)	Yes

A record of all delivery vehicles visiting the store during the survey should be obtained from the site operator and included in the vehicles and vehicle occupants counts accordingly.



Position of Enumerator	By the front door access to the site building (Photograph 1).
Head Counts	Record all people walking into and out of the site building as
	separate inbound and outbound head counts. These head
	counts are to be used to factor up the inbound and outbound
	interview samples at this site to 100%.
All Mode Interviews	All people that walk into the site building should be asked the
(Inbound)	following question:
	"Which of the following has been your main method of transport for this journey (by distance) to this retail park?
	Vehicle
	Walking
	Cycle
	Scooter
	Bus
	• Train"
	If the answer is "vehicle" then the type of vehicle needs to be
	determined by interview (one of the 7 standard classifications
	of car, motorcycle, taxi, light goods vehicle, public service
	vehicle, OGV1, OGV2). The following question will then need
	to be asked:
	"Have you parked, or were you dropped off?"
	If the answer is "parked" then record the vehicle as a vehicle
	arrival, and also record the appropriate number of vehicle
	occupant arrivals. If the answer is "walking" then record as a pedestrian arrival.
	If the answer is "cycle" then record as a pedal cycle arrival.
	If the answer is "scooter" then record as a scooter arrival.
	If the answer is "bus" then record as a bus passenger arrival.
	If the answer is "train" then record as a train passenger arrival.
	NOTE: This enumerator should take care to ensure that
	the correct modes and numbers are recorded when
	groups of people arrive at the site together.
All Mode Interviews	All people that walk out of the site building should be asked
(Outbound)	the following question: <i>"Which of the following will be your main method of transport</i>
	for this journey (by distance) from this retail park?
	Vehicle
	Walking
	Cycle
	Scooter
	• Bus
	• Train"
	If the answer is "vehicle" then the type of vehicle needs to be
	determined by interview (one of the 7 standard classifications
	of car, motorcycle, taxi, light goods vehicle, public service
	vehicle, OGV1, OGV2). The following question will then need
	to be asked: "Have you parked, or are you being picked up?"
	<i>"Have you parked, or are you being picked up?"</i> If the answer is "parked" then record the vehicle as a vehicle
	departure, and also record the appropriate number of vehicle
	occupant departures.
	If the answer is "picked up" then record the vehicle as both an
	arrival and a departure, and record the appropriate number of
	vehicle occupant departures.
	If the answer is "walking" then record as a pedestrian
	departure.
	If the answer is "cycle" then record as a pedal cycle departure.



	If the answer is "scooter" then record as a scooter departure. If the answer is "bus" then record as a bus passenger departure. If the answer is "train" then record as a train passenger departure. NOTE: This enumerator should take care to ensure that the correct modes and numbers are recorded when groups of people depart from the site together.
Special Conditions	None

Position of Enumerator	By the front door access to the site building (Photograph 1).
All Mode Interviews	All people that walk into the site building should be asked the
(Inbound)	following question:
	"Which of the following has been your main method of
	transport for this journey (by distance) to this retail park?
	Vehicle
	Walking
	Cycle
	Scooter
	• Bus
	• Train"
	If the answer is "vehicle" then the type of vehicle needs to be
	determined by interview (one of the 7 standard classifications
	of car, motorcycle, taxi, light goods vehicle, public service
	vehicle, OGV1, OGV2). The following question will then need
	to be asked:
	"Have you parked, or were you dropped off?"
	If the answer is "parked" then record the vehicle as a vehicle
	arrival, and also record the appropriate number of vehicle
	occupant arrivals.
	If the answer is "walking" then record as a pedestrian arrival.
	If the answer is "cycle" then record as a pedal cycle arrival.
	If the answer is "scooter" then record as a scooter arrival.
	If the answer is "bus" then record as a bus passenger arrival.
	If the answer is "train" then record as a train passenger arrival.
	NOTE: This enumerator should take care to ensure that
	the correct modes and numbers are recorded when
	groups of people arrive at the site together.
All Mode Interviews	All people that walk out of the site building should be asked
(Outbound)	the following question:
	"Which of the following will be your main method of transport
	for this journey (by distance) from this retail park?
	Vehicle
	Walking
	Cycle
	Scooter
	• Bus
	• Train"
	If the answer is "vehicle" then the type of vehicle needs to be
	determined by interview (one of the 7 standard classifications
	of car, motorcycle, taxi, light goods vehicle, public service
	vehicle, OGV1, OGV2). The following question will then need
	to be asked:
	"Have you parked, or are you being picked up?"



	If the answer is "parked" then record the vehicle as a vehicle departure, and also record the appropriate number of vehicle occupant departures. If the answer is "picked up" then record the vehicle as both an arrival and a departure, and record the appropriate number of vehicle occupant departures. If the answer is "walking" then record as a pedestrian departure. If the answer is "cycle" then record as a pedal cycle departure. If the answer is "scooter" then record as a scooter departure. If the answer is "bus" then record as a bus passenger departure. If the answer is "train" then record as a train passenger departure. If the answer is "train" then record as a train passenger departure. If the orrect modes and numbers are recorded when groups of people depart from the site together.
Special Conditions	None

Position of Enumerator	By the front door access to the site building (Photograph 1).
All Mode Interviews	All people that walk into the site building should be asked the
(Inbound)	following question:
	"Which of the following has been your main method of
	transport for this journey (by distance) to this retail park?
	Vehicle
	Walking
	Cycle
	Scooter
	• Bus
	• Train"
	If the answer is "vehicle" then the type of vehicle needs to be
	determined by interview (one of the 7 standard classifications
	of car, motorcycle, taxi, light goods vehicle, public service
	vehicle, OGV1, OGV2). The following question will then need
	to be asked:
	"Have you parked, or were you dropped off?"
	If the answer is "parked" then record the vehicle as a vehicle arrival, and also record the appropriate number of vehicle
	occupant arrivals.
	If the answer is "walking" then record as a pedestrian arrival.
	If the answer is "cycle" then record as a pedal cycle arrival.
	If the answer is "scooter" then record as a scooter arrival.
	If the answer is "bus" then record as a bus passenger arrival.
	If the answer is "train" then record as a train passenger arrival.
	NOTE: This enumerator should take care to ensure that
	the correct modes and numbers are recorded when
	groups of people arrive at the site together.
All Mode Interviews	All people that walk out of the site building should be asked
(Outbound)	the following question:
	"Which of the following will be your main method of transport
	for this journey (by distance) from this retail park?
	Vehicle
	Walking
	Cycle
	Scooter
	• Bus

TRICS Multi-Modal Methodology 2024



	• Train"
	If the answer is "vehicle" then the type of vehicle needs to be determined by interview (one of the 7 standard classifications of car, motorcycle, taxi, light goods vehicle, public service vehicle, OGV1, OGV2). The following question will then need to be asked:
	"Have you parked, or are you being picked up?"
	If the answer is "parked" then record the vehicle as a vehicle departure, and also record the appropriate number of vehicle occupant departures.
	If the answer is "picked up" then record the vehicle as both an
	arrival and a departure, and record the appropriate number of vehicle occupant departures.
	If the answer is "walking" then record as a pedestrian departure.
	If the answer is "cycle" then record as a pedal cycle departure. If the answer is "scooter" then record as a scooter departure. If the answer is "bus" then record as a bus passenger
	departure. If the answer is "train" then record as a train passenger departure.
	NOTE: This enumerator should take care to ensure that the correct modes and numbers are recorded when
	groups of people depart from the site together.
Special Conditions	None

Photograph 1



Front door access to the site building.



Use of Cameras in TRICS Surveys

If equipment is being used as part of the TRICS Survey, it is the responsibility of the Survey Company to attain permission from the client before the survey is undertaken, stating the reasons why the use of video is required. Permission might also be required from the Local Highway Authority if equipment is being mounted on street furniture. Adequate signage in the vicinity of the video recording equipment needs to be provided to notify individuals of surveillance information processing, the signs should also state people's rights of access to recordings/images of themselves. Video equipment should only be placed in areas required for the purposes of the survey and should have consideration to the privacy of the general public, the survey company should undertake a Privacy Impact Assessment (PIA) to ensure all cameras serve a legitimate purpose for the undertaking of the specific transportation survey. All camera locations will be agreed, in writing, between the site operator and the survey company prior to the survey being undertaken.

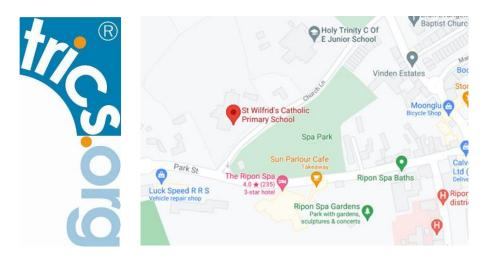
The video footage should only be used for the purposes of the survey being undertaken and should use as low resolution as possible for the purpose of the survey to ensure recognition of facial features is minimised, video records should not contain any audio content. Once completed the video files should be securely stored in compliance with General Data Protection Regulations and access restricted to authorised personnel only. The video files should be deleted once the survey data has been fully validated by TRICS Consortium Ltd.



APPENDIX G

Example of a Primary School Survey Specification





TRICS® Multi-Modal Survey Specification 2024

Region 4: East Anglia

Specification Code:

Land Use & Location

TRICS _® land use	04/A (Primary School)
Site name:	St Laurence Catholic Primary School
Street/Road name:	Arbury Road
Area/District:	Arbury
Town/City:	Cambridge
Postcode:	CB4 2JX
Google Ref:	52.23077, 0.12065

Survey Day, Duration & Type

Survey day:Typical Weekday (Monday-Friday)Survey period:0700-1900Total access points:3Vehicular access points:1Enumerator positions:6Survey type:Part-Observational (counts* + interviews)*See note at the end of this document regarding the use of video equipment

Special Survey Conditions

Off-site parking to be included in survey:	Yes
Exclusion of parking at site for non-site purposes necessary:	No
Exclusion of through trips necessary:	No
Head counts required to factor up interview sample:	Yes
Servicing Vehicles count to be included	Yes
Any other special conditions (specified below):	Yes

Although all children arriving and departing the site by vehicle should be included in the survey as vehicle occupants, only drivers of vehicles actually entering or exiting the site should also be recorded as vehicle occupants. All drivers of vehicles not physically entering or exiting the site within their vehicles should be excluded from the vehicle occupants count. The exceptions to this are parents parking off-site to attend specific meetings or events at the school, and school staff parking off-site



(who would need to be recorded as vehicle occupants). Also note that all parents visiting the site by any other mode should be included in the survey along with their children. See individual enumerator instructions.

The second pedestrian access may or may not be in use at the time of the survey (it was unclear during the site visit). Therefore, the data collection contractor will need to check with the site operator as to whether or not Enumerators 5 and 6 will be needed (this specification assumes they will be).

Position of Enumerator	By the first pedestrian access (Photograph 1).
Head Count (Inbound)	Record all people walking into the site at this access as an
	inbound head count. This head count should be used to factor
	up the inbound interview sample at this access to 100%.
Cycles Count	Record all pedal cycles entering the site at this access.
Scooters Count	Record all scooters entering the site at this access.
All Mode Interviews	All people that walk into the site at this access should be
(Inbound)	asked the following question:
	"For this particular journey, which of the following has been
	your main method of transport (by distance)?
	Vehicle
	Walking
	Bus
	● Train"
	If the answer is "vehicle" then the type of vehicle needs to be
	determined by interview (one of the 7 standard classifications
	of car, motorcycle, taxi, light goods vehicle, public service
	vehicle, OGV1, OGV2). The following question will then need
	to be asked:
	"Have you parked, or were you dropped off?"
	If the answer is "parked" then record the vehicle as a vehicle
	arrival, and also record the appropriate number of vehicle
	occupant arrivals.
	If the answer is "dropped off" then record the vehicle as both
	an arrival and a departure, and record the appropriate number
	of vehicle occupant arrivals.
	NOTE: Only children and staff should be included as off-
	site vehicle occupants unless parents are attending the
	school for a specific meeting or event.
	If the answer is "walking" then record as a pedestrian arrival.
	If the answer is "bus" then record as a bus passenger arrival.
	If the answer is "train" then record as a train passenger arrival.
	NOTE: This enumerator should take care to ensure that
	the correct modes and numbers are recorded when
	groups of people arrive at the site together. For all non-
	vehicular modes, both parents and children should be
	included in the count.
All Mode Interviews	All people that walk out of the site at this access should be
(Outbound)	asked the following question:
	"For this particular journey, which of the following will be your
	main method of transport (by distance)?
	Vehicle
	Walking
	• Bus
	 Train"
	If the answer is "vehicle" then the type of vehicle needs to be
	determined by interview (one of the 7 standard classifications

TRICS Multi-Modal Methodology 2024



	of car, motorcycle, taxi, light goods vehicle, public service vehicle, OGV1, OGV2). The following question will then need to be asked:
	"Have you parked, or are you being picked up?"
	If the answer is "parked" then record the vehicle as a vehicle
	departure, and also record the appropriate number of vehicle
	occupant departures.
	If the answer is "picked up" then record the vehicle as both an
	arrival and a departure, and record the appropriate number of
	vehicle occupant departures.
	NOTE: Only children and staff should be included as off-
	site vehicle occupants unless parents are attending the
	school for a specific meeting or event.
	If the answer is "walking" then record as a pedestrian
	departure.
	If the answer is "bus" then record as a bus passenger
	departure.
	If the answer is "train" then record as a train passenger
	departure.
	NOTE: This enumerator should take care to ensure that
	the correct modes and numbers are recorded when
	groups of people depart from the site together. For all
	non-vehicular modes, both parents and children should
	be included in the count.
Special Conditions	Parents who arrive at and depart from the site to pick up or
	drop off children by non-vehicular modes should be recorded
	as both arrivals and departures each time they visit the school,
	with the children being recorded as arrivals or departures
	accordingly.
	For primary school surveys, only parents physically driving
	their vehicles into and out of the site should be recorded as
	vehicle occupants. In cases where vehicles do not enter the
	school (i.e. where off-site parking takes place), only the
	children should be recorded as vehicle occupants. The
	exceptions to this is when parents visit the school themselves
	for meetings, etc, and when staff park off-site, in which case
	they should be recorded as vehicle occupants or whatever
	other mode applies.

Desition of Enumerator	Du the first nodestrian seeses (Dhotograph 1)
Position of Enumerator	By the first pedestrian access (Photograph 1).
Head Count (Outbound)	Record all people walking out of the site at this access as an
	outbound head count. This head count should be used to
	factor up the outbound interview sample at this access to
	100%.
Cycles Count	Record all pedal cycles exiting the site at this access.
Scooters Count	Record all scooters exiting the site at this access.
All Mode Interviews	All people that walk into the site at this access should be
(Inbound)	asked the following question:
	"For this particular journey, which of the following has been
	your main method of transport (by distance)?
	Vehicle
	Walking
	• Bus
	• Train"
	If the answer is "vehicle" then the type of vehicle needs to be
	determined by interview (one of the 7 standard classifications



	· · · · · · · · · · · · · · · · · · ·
	of car, motorcycle, taxi, light goods vehicle, public service
	vehicle, OGV1, OGV2). The following question will then need
	to be asked:
	"Have you parked, or were you dropped off?"
	If the answer is "parked" then record the vehicle as a vehicle
	arrival, and also record the appropriate number of vehicle
	occupant arrivals.
	If the answer is "dropped off" then record the vehicle as both
	an arrival and a departure, and record the appropriate number
	of vehicle occupant arrivals.
	NOTE: Only children and staff should be included as off-
	site vehicle occupants unless parents are attending the
	school for a specific meeting or event.
	If the answer is "walking" then record as a pedestrian arrival.
	If the answer is "bus" then record as a bus passenger arrival.
	If the answer is "train" then record as a train passenger arrival.
	NOTE: This enumerator should take care to ensure that
	the correct modes and numbers are recorded when
	groups of people arrive at the site together. For all non-
	vehicular modes, both parents and children should be
	included in the count.
All Mode Interviews	All people that walk out of the site at this access should be
(Outbound)	asked the following question:
(Outbound)	"For this particular journey, which of the following will be your
	main method of transport (by distance)?
	Vehicle
	Walking
	•
	• Bus
	• Train"
	If the answer is "vehicle" then the type of vehicle needs to be
	determined by interview (one of the 7 standard classifications
	of car, motorcycle, taxi, light goods vehicle, public service
	vehicle, OGV1, OGV2). The following question will then need
	to be asked:
	"Have you parked, or are you being picked up?"
	If the answer is "parked" then record the vehicle as a vehicle
	departure, and also record the appropriate number of vehicle
	departure, and also record the appropriate number of vehicle occupant departures.
	departure, and also record the appropriate number of vehicle
	departure, and also record the appropriate number of vehicle occupant departures.
	departure, and also record the appropriate number of vehicle occupant departures. If the answer is "picked up" then record the vehicle as both an
	departure, and also record the appropriate number of vehicle occupant departures. If the answer is "picked up" then record the vehicle as both an arrival and a departure, and record the appropriate number of
	departure, and also record the appropriate number of vehicle occupant departures. If the answer is "picked up" then record the vehicle as both an arrival and a departure, and record the appropriate number of vehicle occupant departures.
	departure, and also record the appropriate number of vehicle occupant departures. If the answer is "picked up" then record the vehicle as both an arrival and a departure, and record the appropriate number of vehicle occupant departures. NOTE: Only children and staff should be included as off-
	departure, and also record the appropriate number of vehicle occupant departures. If the answer is "picked up" then record the vehicle as both an arrival and a departure, and record the appropriate number of vehicle occupant departures. NOTE: Only children and staff should be included as off- site vehicle occupants unless parents are attending the
	 departure, and also record the appropriate number of vehicle occupant departures. If the answer is "picked up" then record the vehicle as both an arrival and a departure, and record the appropriate number of vehicle occupant departures. NOTE: Only children and staff should be included as offsite vehicle occupants unless parents are attending the school for a specific meeting or event. If the answer is "walking" then record as a pedestrian departure.
	 departure, and also record the appropriate number of vehicle occupant departures. If the answer is "picked up" then record the vehicle as both an arrival and a departure, and record the appropriate number of vehicle occupant departures. NOTE: Only children and staff should be included as offsite vehicle occupants unless parents are attending the school for a specific meeting or event. If the answer is "walking" then record as a pedestrian
	 departure, and also record the appropriate number of vehicle occupant departures. If the answer is "picked up" then record the vehicle as both an arrival and a departure, and record the appropriate number of vehicle occupant departures. NOTE: Only children and staff should be included as offsite vehicle occupants unless parents are attending the school for a specific meeting or event. If the answer is "walking" then record as a pedestrian departure.
	 departure, and also record the appropriate number of vehicle occupant departures. If the answer is "picked up" then record the vehicle as both an arrival and a departure, and record the appropriate number of vehicle occupant departures. NOTE: Only children and staff should be included as offsite vehicle occupants unless parents are attending the school for a specific meeting or event. If the answer is "walking" then record as a pedestrian departure. If the answer is "bus" then record as a bus passenger
	 departure, and also record the appropriate number of vehicle occupant departures. If the answer is "picked up" then record the vehicle as both an arrival and a departure, and record the appropriate number of vehicle occupant departures. NOTE: Only children and staff should be included as offsite vehicle occupants unless parents are attending the school for a specific meeting or event. If the answer is "walking" then record as a pedestrian departure. If the answer is "bus" then record as a bus passenger departure.
	 departure, and also record the appropriate number of vehicle occupant departures. If the answer is "picked up" then record the vehicle as both an arrival and a departure, and record the appropriate number of vehicle occupant departures. NOTE: Only children and staff should be included as offsite vehicle occupants unless parents are attending the school for a specific meeting or event. If the answer is "walking" then record as a pedestrian departure. If the answer is "bus" then record as a bus passenger departure. If the answer is "train" then record as a train passenger
	 departure, and also record the appropriate number of vehicle occupant departures. If the answer is "picked up" then record the vehicle as both an arrival and a departure, and record the appropriate number of vehicle occupant departures. NOTE: Only children and staff should be included as offsite vehicle occupants unless parents are attending the school for a specific meeting or event. If the answer is "walking" then record as a pedestrian departure. If the answer is "bus" then record as a bus passenger departure. If the answer is "train" then record as a train passenger departure.
	 departure, and also record the appropriate number of vehicle occupant departures. If the answer is "picked up" then record the vehicle as both an arrival and a departure, and record the appropriate number of vehicle occupant departures. NOTE: Only children and staff should be included as offsite vehicle occupants unless parents are attending the school for a specific meeting or event. If the answer is "walking" then record as a pedestrian departure. If the answer is "bus" then record as a bus passenger departure. If the answer is "train" then record as a train passenger departure. NOTE: This enumerator should take care to ensure that
	 departure, and also record the appropriate number of vehicle occupant departures. If the answer is "picked up" then record the vehicle as both an arrival and a departure, and record the appropriate number of vehicle occupant departures. NOTE: Only children and staff should be included as offsite vehicle occupants unless parents are attending the school for a specific meeting or event. If the answer is "walking" then record as a pedestrian departure. If the answer is "bus" then record as a bus passenger departure. If the answer is "train" then record as a train passenger departure. NOTE: This enumerator should take care to ensure that the correct modes and numbers are recorded when
	 departure, and also record the appropriate number of vehicle occupant departures. If the answer is "picked up" then record the vehicle as both an arrival and a departure, and record the appropriate number of vehicle occupant departures. NOTE: Only children and staff should be included as offsite vehicle occupants unless parents are attending the school for a specific meeting or event. If the answer is "walking" then record as a pedestrian departure. If the answer is "bus" then record as a bus passenger departure. If the answer is "train" then record as a train passenger departure. NOTE: This enumerator should take care to ensure that the correct modes and numbers are recorded when groups of people depart from the site together. For all
Special Conditions	 departure, and also record the appropriate number of vehicle occupant departures. If the answer is "picked up" then record the vehicle as both an arrival and a departure, and record the appropriate number of vehicle occupant departures. NOTE: Only children and staff should be included as offsite vehicle occupants unless parents are attending the school for a specific meeting or event. If the answer is "walking" then record as a pedestrian departure. If the answer is "bus" then record as a bus passenger departure. If the answer is "train" then record as a train passenger departure. NOTE: This enumerator should take care to ensure that the correct modes and numbers are recorded when groups of people depart from the site together. For all non-vehicular modes, both parents and children should
Special Conditions	 departure, and also record the appropriate number of vehicle occupant departures. If the answer is "picked up" then record the vehicle as both an arrival and a departure, and record the appropriate number of vehicle occupant departures. NOTE: Only children and staff should be included as offsite vehicle occupants unless parents are attending the school for a specific meeting or event. If the answer is "walking" then record as a pedestrian departure. If the answer is "bus" then record as a bus passenger departure. If the answer is "train" then record as a train passenger departure. NOTE: This enumerator should take care to ensure that the correct modes and numbers are recorded when groups of people depart from the site together. For all non-vehicular modes, both parents and children should be included in the count.



with the children being recorded as arrivals or departures accordingly.
For primary school surveys, only parents physically driving their vehicles into and out of the site should be recorded as vehicle occupants. In cases where vehicles do not enter the school (i.e. where off-site parking takes place), only the children should be recorded as vehicle occupants. The exceptions to this is when parents visit the school themselves for meetings, etc, and when staff park off-site, in which case they should be recorded as vehicle occupants or whatever other mode applies.

Position of Enumerator	By the vehicle access (Photograph 2).
Vehicles Count	Record all vehicles entering the site. Vehicles should be
	broken down into the 7 standard classifications (car,
	motorcycle, taxi, light goods vehicle, public service vehicle,
	OGV1, OGV2).
Vehicle Occupants Count	Record all vehicle occupants entering the site.
	NOTE: For all vehicles that physically enter the site,
	vehicle occupants should include both parents and
	children.
Cycles Count	Record all pedal cycles entering the site at this access.
Scooters Count	Record all scooters entering the site at this access.
Servicing Vehicles Count	In addition to the standard vehicles count (which should
	include all vehicles), separately record vehicles arriving at the
	site to service it, split by the car, light goods vehicle, OGV(1),
	OGV(2) and motorcycle categories. Examples of servicing
	vehicles include delivery vehicles, refuse and recycling lorries,
	utility company vehicles, couriers, fast food deliveries, building
Head Count (Inbound)	and repairs vehicles, plumbers and maintenance vehicles, etc. Record all people walking into the site at this access as an
Head Count (Inbound)	inbound head count. This head count should be used to factor
	up the inbound interview sample at this access to 100%.
All Mode Interviews	All people that walk into the site at this access should be
(Inbound)	asked the following question:
(insection)	"For this particular journey, which of the following has been
	your main method of transport (by distance)?
	Vehicle
	Walking
	• Bus
	• Train"
	If the answer is "vehicle" then the type of vehicle needs to be
	determined by interview (one of the 7 standard classifications
	of car, motorcycle, taxi, light goods vehicle, public service
	vehicle, OGV1, OGV2). The following question will then need
	to be asked:
	"Have you parked, or were you dropped off?"
	If the answer is "parked" then record the vehicle as a vehicle
	arrival, and also record the appropriate number of vehicle
	occupant arrivals.
	If the answer is "dropped off" then record the vehicle as both
	an arrival and a departure, and record the appropriate number
	of vehicle occupant arrivals.
	NOTE: Only children and staff should be included as off-
	site vehicle occupants unless parents are attending the
	school for a specific meeting or event.



	If the answer is "walking" then record as a pedestrian arrival. If the answer is "bus" then record as a bus passenger arrival. If the answer is "train" then record as a train passenger arrival. NOTE: This enumerator should take care to ensure that the correct modes and numbers are recorded when groups of people arrive at the site together. For all non- vehicular modes, both parents and children should be included in the count.
All Mode Interviews (Outbound)	All people that walk out of the site at this access should be asked the following question: "For this particular journey, which of the following will be your main method of transport (by distance)? • Vehicle • Walking
	 Bus Train" If the answer is "vehicle" then the type of vehicle needs to be determined by interview (one of the 7 standard classifications of car, motorcycle, taxi, light goods vehicle, public service vehicle, OGV1, OGV2). The following question will then need to be asked: "Have you parked, or are you being picked up?" If the answer is "parked" then record the vehicle as a vehicle departure, and also record the appropriate number of vehicle occupant departures.
	If the answer is "picked up" then record the vehicle as both an arrival and a departure, and record the appropriate number of vehicle occupant departures. NOTE: Only children and staff should be included as off- <i>site vehicle occupants unless parents are attending the</i> <i>school for a specific meeting or event.</i>
	If the answer is "walking" then record as a pedestrian departure. If the answer is "bus" then record as a bus passenger departure. If the answer is "train" then record as a train passenger departure. NOTE: This enumerator should take care to ensure that the correct modes and numbers are recorded when
	groups of people depart from the site together. For all non-vehicular modes, both parents and children should be included in the count.
Special Conditions	Parents who arrive at and depart from the site to pick up or drop off children by non-vehicular modes should be recorded as both arrivals and departures each time they visit the school, with the children being recorded as arrivals or departures accordingly.
	For primary school surveys, only parents physically driving their vehicles into and out of the site should be recorded as vehicle occupants. In cases where vehicles do not enter the school (i.e. where off-site parking takes place), only the children should be recorded as vehicle occupants. The exceptions to this is when parents visit the school themselves for meetings, etc, and when staff park off-site, in which case they should be recorded as vehicle occupants or whatever other mode applies.



Position of Enumerator	By the vehicle access (Photograph 2).
Vehicles Count	Record all vehicles exiting the site. Vehicles should be broken
	down into the 7 standard classifications (car, motorcycle, taxi,
	light goods vehicle, public service vehicle, OGV1, OGV2).
Vehicle Occupants Count	Record all vehicle occupants exiting the site.
	NOTE: For all vehicles that physically exit the site, vehicle
	occupants should include both parents and children.
Cycles Count	Record all pedal cycles exiting the site at this access.
Scooters Count	Record all scooters exiting the site at this access.
Servicing Vehicles Count	In addition to the standard vehicles count (which should
	include all vehicles), separately record vehicles departing from
	the site having serviced it, split by the car, light goods vehicle,
	OGV(1), OGV(2) and motorcycle categories. Examples of
	servicing vehicles include delivery vehicles, refuse and
	recycling lorries, utility company vehicles, couriers, fast food
	deliveries, building and repairs vehicles, plumbers and
	maintenance vehicles, etc.
Head Count (Outbound)	Record all people walking out of the site at this access as an outbound head count. This head count should be used to
	factor up the outbound interview sample at this access to
	100%.
All Mode Interviews	All people that walk into the site at this access should be
(Inbound)	asked the following question:
	<i>"For this particular journey, which of the following has been</i>
	your main method of transport (by distance)?
	Vehicle
	Walking
	• Bus
	• Train"
	If the answer is "vehicle" then the type of vehicle needs to be
	determined by interview (one of the 7 standard classifications
	of car, motorcycle, taxi, light goods vehicle, public service
	vehicle, OGV1, OGV2). The following question will then need
	to be asked:
	"Have you parked, or were you dropped off?"
	If the answer is "parked" then record the vehicle as a vehicle
	arrival, and also record the appropriate number of vehicle
	occupant arrivals.
	If the answer is "dropped off" then record the vehicle as both
	an arrival and a departure, and record the appropriate number of vehicle occupant arrivals.
	NOTE: Only children and staff should be included as off-
	site vehicle occupants unless parents are attending the
	school for a specific meeting or event.
	If the answer is "walking" then record as a pedestrian arrival.
	If the answer is "bus" then record as a bus passenger arrival.
	If the answer is "train" then record as a train passenger arrival.
	NOTE: This enumerator should take care to ensure that
	the correct modes and numbers are recorded when
	groups of people arrive at the site together. For all non-
	vehicular modes, both parents and children should be
	included in the count.
All Mode Interviews	All people that walk out of the site at this access should be
(Outbound)	asked the following question:
(Outbound)	"For this particular journey, which of the following will be your
(Outbound)	



	Walking
	• Bus
	• Train"
	If the answer is "vehicle" then the type of vehicle needs to be determined by interview (one of the 7 standard classifications of car, motorcycle, taxi, light goods vehicle, public service vehicle, OGV1, OGV2). The following question will then need to be asked:
	"Have you parked, or are you being picked up?"
	If the answer is "parked" then record the vehicle as a vehicle departure, and also record the appropriate number of vehicle occupant departures.
	If the answer is "picked up" then record the vehicle as both an
	arrival and a departure, and record the appropriate number of
	vehicle occupant departures.
	NOTE: Only children and staff should be included as off-
	site vehicle occupants unless parents are attending the school for a specific meeting or event.
	If the answer is "walking" then record as a pedestrian
	departure.
	If the answer is "bus" then record as a bus passenger
	departure.
	If the answer is "train" then record as a train passenger
	departure.
	NOTE: This enumerator should take care to ensure that
	the correct modes and numbers are recorded when
	groups of people depart from the site together. For all
	non-vehicular modes, both parents and children should
	be included in the count.
Special Conditions	Parents who arrive at and depart from the site to pick up or drop off children by non-vehicular modes should be recorded as both arrivals and departures each time they visit the school, with the children being recorded as arrivals or departures accordingly.
	For primary school surveys, only parents physically driving their vehicles into and out of the site should be recorded as vehicle occupants. In cases where vehicles do not enter the school (i.e. where off-site parking takes place), only the children should be recorded as vehicle occupants. The exceptions to this is when parents visit the school themselves for meetings, etc, and when staff park off-site, in which case they should be recorded as vehicle occupants or whatever other mode applies.

Position of Enumerator	By the second pedestrian access (Photograph 3).
Head Count (Inbound)	Record all people walking into the site at this access as an
	inbound head count. This head count should be used to factor
	up the inbound interview sample at this access to 100%.
Cycles Count	Record all pedal cycles entering the site at this access.
Scooters Count	Record all scooters entering the site at this access.
All Mode Interviews	All people that walk into the site at this access should be
(Inbound)	asked the following question:
	"For this particular journey, which of the following has been
	your main method of transport (by distance)?
	Vehicle
	Walking



	• Bus
	• Train"
	If the answer is "vehicle" then the type of vehicle needs to be
	determined by interview (one of the 7 standard classifications
	of car, motorcycle, taxi, light goods vehicle, public service
	vehicle, OGV1, OGV2). The following question will then need to be asked:
	"Have you parked, or were you dropped off?"
	If the answer is "parked" then record the vehicle as a vehicle
	arrival, and also record the appropriate number of vehicle
	occupant arrivals.
	If the answer is "dropped off" then record the vehicle as both
	an arrival and a departure, and record the appropriate number
	of vehicle occupant arrivals.
	NOTE: Only children and staff should be included as off-
	site vehicle occupants unless parents are attending the
	school for a specific meeting or event.
	If the answer is "walking" then record as a pedestrian arrival.
	If the answer is "bus" then record as a bus passenger arrival. If the answer is "train" then record as a train passenger arrival.
	NOTE: This enumerator should take care to ensure that
	the correct modes and numbers are recorded when
	groups of people arrive at the site together. For all non-
	vehicular modes, both parents and children should be
	included in the count.
All Mode Interviews	All people that walk out of the site at this access should be
(Outbound)	asked the following question:
	"For this particular journey, which of the following will be your
	main method of transport (by distance)?
	Vehicle Malling
	Walking
	 Bus Train"
	If the answer is "vehicle" then the type of vehicle needs to be
	determined by interview (one of the 7 standard classifications
	of car, motorcycle, taxi, light goods vehicle, public service
	vehicle, OGV1, OGV2). The following question will then need
	to be asked:
	"Have you parked, or are you being picked up?"
	If the answer is "parked" then record the vehicle as a vehicle
	departure, and also record the appropriate number of vehicle
	occupant departures.
	If the answer is "picked up" then record the vehicle as both an arrival and a departure, and record the appropriate number of
	vehicle occupant departures.
	NOTE: Only children and staff should be included as off-
	site vehicle occupants unless parents are attending the
	school for a specific meeting or event.
	If the answer is "walking" then record as a pedestrian
	departure.
	If the answer is "bus" then record as a bus passenger
	departure.
	If the answer is "train" then record as a train passenger
	departure.
	NOTE: This enumerator should take care to ensure that the correct modes and numbers are recorded when
	groups of people depart from the site together. For all
	non-vehicular modes, both parents and children should
	be included in the count.



Special Conditions	Parents who arrive at and depart from the site to pick up or drop off children by non-vehicular modes should be recorded as both arrivals and departures each time they visit the school, with the children being recorded as arrivals or departures accordingly.
	For primary school surveys, only parents physically driving their vehicles into and out of the site should be recorded as vehicle occupants. In cases where vehicles do not enter the school (i.e. where off-site parking takes place), only the children should be recorded as vehicle occupants. The exceptions to this is when parents visit the school themselves for meetings, etc, and when staff park off-site, in which case they should be recorded as vehicle occupants or whatever other mode applies.
	The data collection contractor should check with the site operator to see if this access will be operational at the time of the survey, as it wasn't clear at the time of the site visit whether it would be in use.

Position of Enumerator	By the second nodestrian second (Dhotograph 2)
	By the second pedestrian access (Photograph 3).
Head Count (Outbound)	Record all people walking out of the site at this access as an
	outbound head count. This head count should be used to
	factor up the outbound interview sample at this access to
	100%.
Cycles Count	Record all pedal cycles exiting the site at this access.
Scooters Count	Record all scooters exiting the site at this access.
All Mode Interviews	All people that walk into the site at this access should be
(Inbound)	asked the following question:
	"For this particular journey, which of the following has been
	your main method of transport (by distance)?
	Vehicle
	Walking
	• Bus
	• Train"
	If the answer is "vehicle" then the type of vehicle needs to be
	determined by interview (one of the 7 standard classifications
	of car, motorcycle, taxi, light goods vehicle, public service
	vehicle, OGV1, OGV2). The following question will then need
	to be asked:
	"Have you parked, or were you dropped off?"
	If the answer is "parked" then record the vehicle as a vehicle
	arrival, and also record the appropriate number of vehicle
	occupant arrivals.
	If the answer is "dropped off" then record the vehicle as both
	an arrival and a departure, and record the appropriate number
	of vehicle occupant arrivals.
	NOTE: Only children and staff should be included as off-
	site vehicle occupants unless parents are attending the
	school for a specific meeting or event.
	If the answer is "walking" then record as a pedestrian arrival.
	If the answer is "bus" then record as a bus passenger arrival.
	If the answer is "train" then record as a train passenger arrival.
	NOTE: This enumerator should take care to ensure that
	the correct modes and numbers are recorded when
	groups of people arrive at the site together. For all non-



	vehicular modes, both parents and children should be
	included in the count.
All Mode Interviews (Outbound)	All people that walk out of the site at this access should be asked the following question: <i>"For this particular journey, which of the following will be your main method of transport (by distance)?</i>
	Vehicle
	Walking
	• Bus
	• Train"
	If the answer is "vehicle" then the type of vehicle needs to be determined by interview (one of the 7 standard classifications of car, motorcycle, taxi, light goods vehicle, public service vehicle, OGV1, OGV2). The following question will then need to be asked:
	"Have you parked, or are you being picked up?"
	If the answer is "parked" then record the vehicle as a vehicle departure, and also record the appropriate number of vehicle occupant departures.
	If the answer is "picked up" then record the vehicle as both an arrival and a departure, and record the appropriate number of vehicle occupant departures.
	NOTE: Only children and staff should be included as off- site vehicle occupants unless parents are attending the school for a specific meeting or event.
	If the answer is "walking" then record as a pedestrian departure.
	If the answer is "bus" then record as a bus passenger
	departure. If the answer is "train" then record as a train passenger
	departure. NOTE: This enumerator should take care to ensure that
	the correct modes and numbers are recorded when
	groups of people depart from the site together. For all
	non-vehicular modes, both parents and children should
Created Canditions	be included in the count.
Special Conditions	Parents who arrive at and depart from the site to pick up or drop off children by non-vehicular modes should be recorded as both arrivals and departures each time they visit the school, with the children being recorded as arrivals or departures accordingly.
	For primary school surveys, only parents physically driving their vehicles into and out of the site should be recorded as vehicle occupants. In cases where vehicles do not enter the school (i.e. where off-site parking takes place), only the children should be recorded as vehicle occupants. The exceptions to this is when parents visit the school themselves for meetings, etc, and when staff park off-site, in which case they should be recorded as vehicle occupants or whatever
	other mode applies. The data collection contractor should check with the site operator to see if this access will be operational at the time of the survey, as it wasn't clear at the time of the site visit whether it would be in use.



Photograph 1



First pedestrian access.

Photograph 2




Vehicle access.

TRICS Multi-Modal Methodology 2024



Photograph 3



Second pedestrian access.

Use of Cameras in TRICS Surveys

If Video equipment is being used as part of the TRICS Survey, it is the responsibility of the Survey Company to attain permission from the client before the survey is undertaken, stating the reasons why the use of video is required. Permission might also be required from the Local Highway Authority if equipment is being mounted on street furniture. Adequate signage in the vicinity of the video recording equipment needs to be provided to notify individuals of surveillance information processing, the signs should also state people's rights of access to recordings/images of themselves. Video equipment should only be placed in areas required for the purposes of the survey and should have consideration to the privacy of the general public, the survey company should undertake a Privacy Impact Assessment (PIA) to ensure that all cameras serve a legitimate purpose for the undertaking of the survey company prior to the survey being undertaken.

The video footage should only be used for the purposes of the survey being undertaken and should use as low resolution as possible for the purpose of the survey to ensure that recognition of facial features is minimised, video records should not contain any audio content. Once completed the video files should be securely stored in compliance with General Data Protection Regulations and access restricted to authorised personnel only. The video files should be deleted once the survey data has been fully validated by TRICS Consortium Limited.



APPENDIX H

Example of a Secondary School Survey Specification





TRICS® Multi-Modal Survey Specification 2024

Region 2: South East

Specification Code:

Land Use & Location

TRICS _® Land Use
Site Name
Street or Road Name
Area or District
Town or City
Postcode
Google Reference

04/B (Secondary School) Barnwell Upper School Barnwell Stevenage SG2 9SR 51.89025, -0.17290

Survey Day, Duration & Type

Survey DayTypical Weekday (Monday-Friday)Survey Period0700-1900Total Access Points2Vehicular Access Points1Enumerator Positions6Survey TypePart Observational (counts* + interviews)*See note at the end of this document regarding the use of video equipment

Special Survey Conditions

Off-site parking to be included in survey?	Yes
Exclusion of parking at site for non-site purposes necessary?	No
Exclusion of through trips necessary?	No
Head counts required to factor up interview sample?	Yes
Servicing Vehicles counts to be included?	Yes
Any other special conditions? (specified below)	Yes

Although all children arriving and departing the site by vehicle should be included in the survey as vehicle occupants, only drivers of vehicles actually entering or exiting the site should also be recorded as vehicle occupants. All drivers of vehicles not physically entering or exiting the site within their vehicles should be excluded from the vehicle occupants count. The exceptions to this are parents parking off-site to attend specific meetings or events at the school, and school staff



parking off-site (who would need to be recorded as vehicle occupants). See individual enumerator instructions.

Enumerator Position 1

Position of Enumerator	By the inbound vehicle access and first pedestrian access (Photograph 1).
Cycles Count	Record all pedal cycles entering and exiting the site at these accesses.
Scooters Count	Record all scooters entering and exiting the site at these accesses.
Head Counts	Record all people walking into and out of the site at these accesses as separate inbound and outbound head counts. These head counts should be used to factor up the inbound and outbound interview samples at these accesses to 100%.
Special Conditions	None

Position of Enumerator	By the inbound vehicle access and first pedestrian access
	(Photograph 1).
Vehicles Count	Record all vehicles entering the site. Vehicles should be
	broken down into the 7 standard classifications (car,
	motorcycle, taxi, light goods vehicle, public service vehicle,
	OGV1, OGV2).
Vehicle Occupants Count	Record all vehicle occupants entering the site.
	NOTE: For all vehicles physically entering the site, vehicle
	occupants should include both parents and children.
Servicing Vehicles Count	In addition to the standard vehicles count (which should
	include all vehicles), separately record vehicles arriving at the
	site to service it, split by the car, light goods vehicle, OGV(1),
	OGV(2) and motorcycle categories. Examples of servicing
	vehicles include delivery vehicles, refuse and recycling lorries,
	utility company vehicles, couriers, fast food deliveries, building
	and repairs vehicles, plumbers and maintenance vehicles, etc.
All Mode Interviews	All people walking into the site at these accesses should be
(Inbound)	asked the following question:
	"For this particular journey, which of the following has been
	your main method of transport (by distance)?
	Vehicle
	Walking
	• Bus
	• Train"
	If the answer is "vehicle" then the type of vehicle needs to be
	determined by interview (one of the 7 standard classifications
	of car, motorcycle, taxi, light goods vehicle, public service
	vehicle, OGV1, OGV2). The following question will then need
	to be asked:
	"Have you parked, or were you dropped off?"
	If the answer is "parked" then record the vehicle as a vehicle
	arrival, and also record the appropriate number of vehicle
	occupant arrivals.
	If the answer is "dropped off" then record the vehicle as both
	an arrival and a departure and record the appropriate number
	of vehicle occupant arrivals.
	NOTE: Only children and staff should be included as off-
	site vehicle occupants unless parents are attending the
	school for a specific meeting or event.



	If the answer is "walking" then record as a pedestrian arrival.
	If the answer is "bus" then record as a bus passenger arrival.
	If the answer is "train" then record as a train passenger arrival.
	NOTE: This enumerator should take care to ensure the
	correct modes and numbers are recorded when groups of
	people depart from the site together. For all non-vehicular
	modes, both parents and children should be included in
	the count.
All Mode Interviews	All people walking out of the site at these accesses should be
(Outbound)	asked the following question:
(00000000)	"For this particular journey, which of the following will be your
	main method of transport (by distance)?
	Vehicle
	Walking
	• Bus
	• Train"
	If the answer is "vehicle" then the type of vehicle needs to be
	determined by interview (one of the 7 standard classifications
	of car, motorcycle, taxi, light goods vehicle, public service
	vehicle, OGV1, OGV2). The following question will then need
	to be asked:
	"Have you parked, or are you being picked up?"
	If the answer is "parked" then record the vehicle as a vehicle
	departure and also record the appropriate number of vehicle
	occupant departures.
	If the answer is "picked up" then record the vehicle as both an
	arrival and a departure and record the appropriate number of
	vehicle occupant departures.
	NOTE: Only children and staff should be included as off-
	site vehicle occupants unless parents are attending the
	school for a specific meeting or event.
	If the answer is "walking" then record as a pedestrian
	departure.
	If the answer is "bus" then record as a bus passenger
	departure.
	If the answer is "train" then record as a train passenger
	departure.
	NOTE: This enumerator should take care to ensure the
	correct modes and numbers are recorded when groups of
	people depart from the site together. For all non-vehicular
	modes, both parents and children should be included in
	the count.
Special Conditions	For secondary school surveys, only parents physically driving
	their vehicles into and out of the site should be recorded as
	vehicle occupants. In cases where vehicles do not enter the
	school (i.e. where off-site parking takes place), only the
	children should be recorded as vehicle occupants. The
	exceptions to this is when parents visit the school themselves
	for meetings, etc, and when staff park off-site, in which case
	they should be recorded as vehicle occupants or whatever
	other mode applies.

Position of Enumerator	By the inbound vehicle access and first pedestrian access
	(Photograph 1).
All Mode Interviews	All people walking into the site at these accesses should be
(Inbound)	asked the following question:



	 <i>"For this particular journey, which of the following has been your main method of transport (by distance)?</i> Vehicle Walking Bus Train" If the answer is "vehicle" then the type of vehicle needs to be determined by interview (one of the 7 standard classifications of car, motorcycle, taxi, light goods vehicle, public service vehicle, OGV1, OGV2). The following question will then need to be asked: <i>"Have you parked, or were you dropped off?"</i> If the answer is "parked" then record the vehicle as a vehicle arrival, and also record the appropriate number of vehicle occupant arrivals. If the answer is "dropped off" then record the vehicle as both an arrival and a departure and record the appropriate number of vehicle occupant arrivals. <i>NOTE: Only children and staff should be included as offsite vehicle occupants unless parents are attending the school for a specific meeting or event.</i> If the answer is "bus" then record as a pedestrian arrival. If the answer is "bus" then record as a train passenger arrival.
	correct modes and numbers are recorded when groups of
	people depart from the site together. For all non-vehicular
	modes, both parents and children should be included in
	the count.
All Mode Interviews	All people walking out of the site at these accesses should be
(Outbound)	asked the following question:
	"For this particular journey, which of the following will be your
	main method of transport (by distance)?
	main method of transport (by distance)? Vehicle
	main method of transport (by distance)? Vehicle Walking
	main method of transport (by distance)? Vehicle Walking Bus
	main method of transport (by distance)? Vehicle Walking Bus Train"
	main method of transport (by distance)? Vehicle Walking Bus
	 main method of transport (by distance)? Vehicle Walking Bus Train" If the answer is "vehicle" then the type of vehicle needs to be determined by interview (one of the 7 standard classifications of car, motorcycle, taxi, light goods vehicle, public service
	 main method of transport (by distance)? Vehicle Walking Bus Train" If the answer is "vehicle" then the type of vehicle needs to be determined by interview (one of the 7 standard classifications of car, motorcycle, taxi, light goods vehicle, public service vehicle, OGV1, OGV2). The following question will then need
	 main method of transport (by distance)? Vehicle Walking Bus Train" If the answer is "vehicle" then the type of vehicle needs to be determined by interview (one of the 7 standard classifications of car, motorcycle, taxi, light goods vehicle, public service vehicle, OGV1, OGV2). The following question will then need to be asked:
	 main method of transport (by distance)? Vehicle Walking Bus Train" If the answer is "vehicle" then the type of vehicle needs to be determined by interview (one of the 7 standard classifications of car, motorcycle, taxi, light goods vehicle, public service vehicle, OGV1, OGV2). The following question will then need to be asked: "Have you parked, or are you being picked up?"
	 main method of transport (by distance)? Vehicle Walking Bus Train" If the answer is "vehicle" then the type of vehicle needs to be determined by interview (one of the 7 standard classifications of car, motorcycle, taxi, light goods vehicle, public service vehicle, OGV1, OGV2). The following question will then need to be asked: "Have you parked, or are you being picked up?" If the answer is "parked" then record the vehicle as a vehicle
	 main method of transport (by distance)? Vehicle Walking Bus Train" If the answer is "vehicle" then the type of vehicle needs to be determined by interview (one of the 7 standard classifications of car, motorcycle, taxi, light goods vehicle, public service vehicle, OGV1, OGV2). The following question will then need to be asked: <i>"Have you parked, or are you being picked up?"</i> If the answer is "parked" then record the vehicle as a vehicle departure and also record the appropriate number of vehicle occupant departures.
	 main method of transport (by distance)? Vehicle Walking Bus Train" If the answer is "vehicle" then the type of vehicle needs to be determined by interview (one of the 7 standard classifications of car, motorcycle, taxi, light goods vehicle, public service vehicle, OGV1, OGV2). The following question will then need to be asked: <i>"Have you parked, or are you being picked up?"</i> If the answer is "parked" then record the vehicle as a vehicle occupant departures. If the answer is "picked up" then record the vehicle as both an
	 main method of transport (by distance)? Vehicle Walking Bus Train" If the answer is "vehicle" then the type of vehicle needs to be determined by interview (one of the 7 standard classifications of car, motorcycle, taxi, light goods vehicle, public service vehicle, OGV1, OGV2). The following question will then need to be asked: "Have you parked, or are you being picked up?" If the answer is "parked" then record the vehicle as a vehicle departure and also record the appropriate number of vehicle occupant departures. If the answer is "picked up" then record the vehicle as both an arrival and a departure and record the appropriate number of
	 main method of transport (by distance)? Vehicle Walking Bus Train" If the answer is "vehicle" then the type of vehicle needs to be determined by interview (one of the 7 standard classifications of car, motorcycle, taxi, light goods vehicle, public service vehicle, OGV1, OGV2). The following question will then need to be asked: <i>"Have you parked, or are you being picked up?"</i> If the answer is "parked" then record the vehicle as a vehicle departure and also record the appropriate number of vehicle occupant departures. If the answer is "picked up" then record the vehicle as both an arrival and a departure and record the appropriate number of vehicle occupant departures.
	 main method of transport (by distance)? Vehicle Walking Bus Train" If the answer is "vehicle" then the type of vehicle needs to be determined by interview (one of the 7 standard classifications of car, motorcycle, taxi, light goods vehicle, public service vehicle, OGV1, OGV2). The following question will then need to be asked: <i>"Have you parked, or are you being picked up?"</i> If the answer is "parked" then record the vehicle as a vehicle departure and also record the appropriate number of vehicle occupant departures. If the answer is "picked up" then record the vehicle as both an arrival and a departure and record the appropriate number of vehicle occupant departures. NOTE: Only children and staff should be included as off-
	 main method of transport (by distance)? Vehicle Walking Bus Train" If the answer is "vehicle" then the type of vehicle needs to be determined by interview (one of the 7 standard classifications of car, motorcycle, taxi, light goods vehicle, public service vehicle, OGV1, OGV2). The following question will then need to be asked: <i>"Have you parked, or are you being picked up?"</i> If the answer is "parked" then record the vehicle as a vehicle departure and also record the appropriate number of vehicle occupant departures. If the answer is "picked up" then record the vehicle as both an arrival and a departure and record the appropriate number of vehicle occupant departures. NOTE: Only children and staff should be included as offsite vehicle occupants unless parents are attending the school for a specific meeting or event.
	 main method of transport (by distance)? Vehicle Walking Bus Train" If the answer is "vehicle" then the type of vehicle needs to be determined by interview (one of the 7 standard classifications of car, motorcycle, taxi, light goods vehicle, public service vehicle, OGV1, OGV2). The following question will then need to be asked: <i>"Have you parked, or are you being picked up?"</i> If the answer is "parked" then record the vehicle as a vehicle departure and also record the appropriate number of vehicle occupant departures. If the answer is "picked up" then record the vehicle as both an arrival and a departure and record the appropriate number of vehicle occupant departures. NOTE: Only children and staff should be included as offsite vehicle occupants unless parents are attending the school for a specific meeting or event. If the answer is "walking" then record as a pedestrian
	 main method of transport (by distance)? Vehicle Walking Bus Train" If the answer is "vehicle" then the type of vehicle needs to be determined by interview (one of the 7 standard classifications of car, motorcycle, taxi, light goods vehicle, public service vehicle, OGV1, OGV2). The following question will then need to be asked: "Have you parked, or are you being picked up?" If the answer is "parked" then record the vehicle as a vehicle departure and also record the appropriate number of vehicle occupant departures. If the answer is "picked up" then record the vehicle as both an arrival and a departure and record the appropriate number of vehicle occupant departures. NOTE: Only children and staff should be included as offsite vehicle occupants unless parents are attending the school for a specific meeting or event. If the answer is "walking" then record as a pedestrian departure.
	 main method of transport (by distance)? Vehicle Walking Bus Train" If the answer is "vehicle" then the type of vehicle needs to be determined by interview (one of the 7 standard classifications of car, motorcycle, taxi, light goods vehicle, public service vehicle, OGV1, OGV2). The following question will then need to be asked: "Have you parked, or are you being picked up?" If the answer is "parked" then record the vehicle as a vehicle departure and also record the appropriate number of vehicle occupant departures. If the answer is "picked up" then record the vehicle as both an arrival and a departure and record the appropriate number of vehicle occupant departures. NOTE: Only children and staff should be included as offsite vehicle occupants unless parents are attending the school for a specific meeting or event. If the answer is "walking" then record as a pedestrian departure. If the answer is "bus" then record as a bus passenger
	 main method of transport (by distance)? Vehicle Walking Bus Train" If the answer is "vehicle" then the type of vehicle needs to be determined by interview (one of the 7 standard classifications of car, motorcycle, taxi, light goods vehicle, public service vehicle, OGV1, OGV2). The following question will then need to be asked: "Have you parked, or are you being picked up?" If the answer is "parked" then record the vehicle as a vehicle departure and also record the appropriate number of vehicle occupant departures. If the answer is "picked up" then record the vehicle as both an arrival and a departure and record the appropriate number of vehicle occupant departures. NOTE: Only children and staff should be included as offsite vehicle occupants unless parents are attending the school for a specific meeting or event. If the answer is "bus" then record as a pedestrian departure. If the answer is "bus" then record as a bus passenger departure.
	 main method of transport (by distance)? Vehicle Walking Bus Train" If the answer is "vehicle" then the type of vehicle needs to be determined by interview (one of the 7 standard classifications of car, motorcycle, taxi, light goods vehicle, public service vehicle, OGV1, OGV2). The following question will then need to be asked: "Have you parked, or are you being picked up?" If the answer is "parked" then record the vehicle as a vehicle departure and also record the appropriate number of vehicle occupant departures. If the answer is "picked up" then record the vehicle as both an arrival and a departure and record the appropriate number of vehicle occupant departures. NOTE: Only children and staff should be included as offsite vehicle occupants unless parents are attending the school for a specific meeting or event. If the answer is "walking" then record as a pedestrian departure. If the answer is "bus" then record as a bus passenger



	NOTE: This enumerator should take care to ensure the correct modes and numbers are recorded when groups of people depart from the site together. For all non-vehicular modes, both parents and children should be included in the count.
Special Conditions	For secondary school surveys, only parents physically driving their vehicles into and out of the site should be recorded as vehicle occupants. In cases where vehicles do not enter the school (i.e. where off-site parking takes place), only the children should be recorded as vehicle occupants. The exceptions to this is when parents visit the school themselves for meetings, etc, and when staff park off-site, in which case they should be recorded as vehicle occupants or whatever other mode applies.

Position of Enumerator	By the outbound vehicle access and second pedestrian access (Photograph 2).
Cycles Count	Record all pedal cycles entering and exiting the site at these
Scooters Count	accesses. Record all scooters entering and exiting the site at these
	accesses.
Head Counts	Record all people walking into and out of the site at these accesses as separate inbound and outbound head counts. These head counts should be used to factor up the inbound and outbound interview samples at these accesses to 100%.
Special Conditions	None

Position of Enumerator	By the outbound vehicle access and second pedestrian
	access (Photograph 2).
Vehicles Count	Record all vehicles exiting the site. Vehicles should be broken
	down into the 7 standard classifications (car, motorcycle, taxi,
	light goods vehicle, public service vehicle, OGV1, OGV2).
Vehicle Occupants Count	Record all vehicle occupants exiting the site.
	NOTE: For all vehicles physically exiting the site, vehicle
	occupants should include both parents and children.
Servicing Vehicles Count	In addition to the standard vehicles count (which should
	include all vehicles), separately record vehicles departing from
	the site having serviced it, split by the car, light goods vehicle,
	OGV(1), OGV(2) and motorcycle categories. Examples of
	servicing vehicles include delivery vehicles, refuse and
	recycling lorries, utility company vehicles, couriers, fast food deliveries, building and repairs vehicles, plumbers and
	maintenance vehicles, etc.
All Mode Interviews	All people walking into the site at these accesses should be
(Inbound)	asked the following question:
(insectio)	"For this particular journey, which of the following has been
	your main method of transport (by distance)?
	Vehicle
	Walking
	• Bus
	• Train"
	If the answer is "vehicle" then the type of vehicle needs to be
	determined by interview (one of the 7 standard classifications
	of car, motorcycle, taxi, light goods vehicle, public service

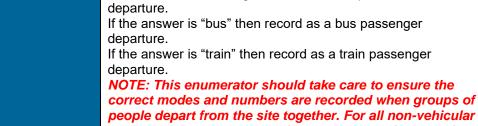


	vehicle, OGV1, OGV2). The following question will then need
	to be asked:
	"Have you parked, or were you dropped off?"
	If the answer is "parked" then record the vehicle as a vehicle
	arrival, and also record the appropriate number of vehicle occupant arrivals.
	If the answer is "dropped off" then record the vehicle as both
	an arrival and a departure and record the appropriate number
	of vehicle occupant arrivals.
	NOTE: Only children and staff should be included as off-
	site vehicle occupants unless parents are attending the
	school for a specific meeting or event.
	If the answer is "walking" then record as a pedestrian arrival.
	If the answer is "bus" then record as a bus passenger arrival.
	If the answer is "train" then record as a train passenger arrival.
	NOTE: This enumerator should take care to ensure the
	correct modes and numbers are recorded when groups of
	people depart from the site together. For all non-vehicular
	modes, both parents and children should be included in
All Mode Interviews	the count. All people walking out of the site at these accesses should be
(Outbound)	asked the following question:
(outbound)	"For this particular journey, which of the following will be your
	main method of transport (by distance)?
	Vehicle
	Walking
	• Bus
	• Train"
	If the answer is "vehicle" then the type of vehicle needs to be
	determined by interview (one of the 7 standard classifications
	of car, motorcycle, taxi, light goods vehicle, public service
	vehicle, OGV1, OGV2). The following question will then need
	to be asked:
	"Have you parked, or are you being picked up?"
	If the answer is "parked" then record the vehicle as a vehicle departure and also record the appropriate number of vehicle
	occupant departures.
	If the answer is "picked up" then record the vehicle as both an
	arrival and a departure and record the appropriate number of
	vehicle occupant departures.
	NOTE: Only children and staff should be included as off-
	site vehicle occupants unless parents are attending the
	school for a specific meeting or event.
	If the answer is "walking" then record as a pedestrian
	departure. If the answer is "bus" then record as a bus passenger
	departure.
	If the answer is "train" then record as a train passenger
	departure.
	NOTE: This enumerator should take care to ensure the
	correct modes and numbers are recorded when groups of
	people depart from the site together. For all non-vehicular
	modes, both parents and children should be included in
	the count.
Special Conditions	For secondary school surveys, only parents physically driving
	their vehicles into and out of the site should be recorded as
	vehicle occupants. In cases where vehicles do not enter the
	school (i.e. where off-site parking takes place), only the
	children should be recorded as vehicle occupants. The



exceptions to this is when parents visit the school themselves
for meetings, etc, and when staff park off-site, in which case
they should be recorded as vehicle occupants or whatever
other mode applies.

Position of Enumerator	By the outbound vehicle access and second pedestrian
Position of Enumerator All Mode Interviews (Inbound)	By the outbound vehicle access and second pedestrian access (Photograph 2). All people walking into the site at these accesses should be asked the following question: "For this particular journey, which of the following has been your main method of transport (by distance)? • Vehicle • Walking • Bus • Train" If the answer is "vehicle" then the type of vehicle needs to be determined by interview (one of the 7 standard classifications of car, motorcycle, taxi, light goods vehicle, public service vehicle, OGV1, OGV2). The following question will then need to be asked: "Have you parked, or were you dropped off?" If the answer is "parked" then record the vehicle as a vehicle arrival, and also record the appropriate number of vehicle occupant arrivals. If the answer is "dropped off? then record the vehicle as both an arrival and a departure and record the appropriate number of vehicle occupant arrivals. NOTE: Only children and staff should be included as off- site vehicle occupants unless parents are attending the school for a specific meeting or event. If the answer is "walking" then record as a pedestrian arrival. If the answer is "walking" then record as a pedestrian arrival. If the answer is "train" then record as a train passenger arrival. NOTE: This enumerator should take care to ensure the
	correct modes and numbers are recorded when groups of people depart from the site together. For all non-vehicular modes, both parents and children should be included in
All Mode Interviews	the count.
(Outbound)	All people walking out of the site at these accesses should be asked the following question: <i>"For this particular journey, which of the following will be your</i> main method of transport (by distance)?
	 main method of transport (by distance)? Vehicle Walking Bus Train" If the answer is "vehicle" then the type of vehicle needs to be determined by interview (one of the 7 standard classifications of car, motorcycle, taxi, light goods vehicle, public service vehicle, OGV1, OGV2). The following question will then need to be asked: "Have you parked, or are you being picked up?" If the answer is "parked" then record the vehicle as a vehicle departure and also record the appropriate number of vehicle occupant departures.



vehicle occupant departures.

school for a specific meeting or event.

modes, both parents and children should be included in
the count.For secondary school surveys, only parents physically driving
their vehicles into and out of the site should be recorded as
vehicle occupants. In cases where vehicles do not enter the
school (i.e. where off-site parking takes place), only the
children should be recorded as vehicle occupants. The
exceptions to this is when parents visit the school themselves
for meetings, etc, and when staff park off-site, in which case
they should be recorded as vehicle occupants or whatever
other mode applies.

If the answer is "picked up" then record the vehicle as both an arrival and a departure and record the appropriate number of

NOTE: Only children and staff should be included as offsite vehicle occupants unless parents are attending the

If the answer is "walking" then record as a pedestrian

Photograph 1

Special Conditions



Inbound vehicle access and first pedestrian access.





Photograph 2



Outbound vehicle access and second pedestrian access.

Use of Cameras in TRICS Surveys

If video equipment is being used as part of the TRICS Survey, it is the responsibility of the Survey Company to attain permission from the client before the survey is undertaken, stating the reasons why the use of video is required. Permission might also be required from the Local Highway Authority if equipment is being mounted on street furniture. Adequate signage in the vicinity of the video recording equipment needs to be provided to notify individuals of surveillance information processing, the signs should also state people's rights of access to recordings/images of themselves. Video equipment should only be placed in areas required for the purposes of the survey and should have consideration to the privacy of the general public, the survey company should undertake a Privacy Impact Assessment (PIA) to ensure all cameras serve a legitimate purpose for the undertaking of the specific transportation survey. All camera locations will be agreed, in writing, between the site operator and the survey company prior to the survey being undertaken.

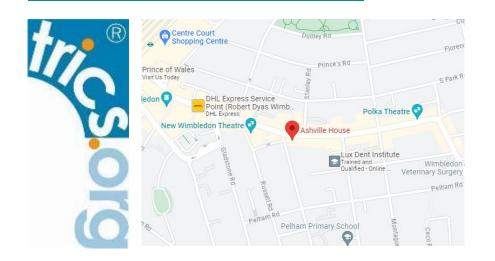
The video footage should only be used for the purposes of the survey being undertaken and should use as low resolution as possible for the purpose of the survey to ensure recognition of facial features is minimised, video records should not contain any audio content. Once completed the video files should be securely stored in compliance with General Data Protection Regulations and access restricted to authorised personnel only. The video files should be deleted once the survey data has been fully validated by TRICS Consortium Ltd.

trics

APPENDIX I

Example of a Greater London Survey Specification





TRICS® Multi-Modal Survey Specification 2024

Region 1A: Greater London Specification Code:

Land Use & Location

03/C (Flats Privately Owned)
Ashville House
The Broadway
Wimbledon
SW19 1QJ
51.41883, -0.19975

Survey Day, Duration & Type

Survey DayTypical Weekday (Monday to Friday)Survey Period0700-2100Total Access Points2Vehicular Access Points1Enumerator Positions3Survey TypePart Observational (counts* + interviews)*See note at the end of this document regarding the use of video equipment

Special Survey Conditions

Off-site parking to be included in survey?	Yes
Exclusion of parking at site for non-site purposes necessary?	No
Exclusion of through trips necessary?	No
Head counts required to factor up interview sample?	Yes
Servicing Vehicles counts to be included?	No
Any other special conditions? (specified below)	No



Position of Enumerator	By the vehicle access (Photograph 1).
Vehicles Count	Record all vehicles entering and exiting the site. Vehicles
	should be broken down into the 7 standard classifications (car,
	motorcycle, taxi, light goods vehicle, public service vehicle,
	OGV1, OGV2).
Vehicle Occupants Count	Record all vehicle occupants entering and exiting the site.
	NOTE: This enumerator should exclude all drivers of
	vehicles picking up and dropping off passengers at the
Cycles Count	site. Record all pedal cycles entering and exiting the site at this
Cycles Count	access.
Scooters Count	Record all scooters entering and exiting the site at this access.
Head Counts	Record all people walking into and out of the site at this
	access as separate inbound and outbound head counts.
	These head counts should be used to factor up the inbound
	and outbound interview samples at this access to 100%.
All Mode Interviews	All people walking into the site at this access should be asked
(Inbound)	the following question:
	"For this particular journey, which of the following has been
	your main method of transport (by distance)?
	Vehicle
	• Walking
	• Bus
	Underground
	Overground
	• National Rail"
	If the answer is "vehicle" then the type of vehicle needs to be
	determined by interview (one of the 7 standard classifications
	of car, motorcycle, taxi, light goods vehicle, public service
	vehicle, OGV1, OGV2). The following question will then need to be asked:
	"Have you parked, or were you dropped off?"
	If the answer is "parked" then record the vehicle as a vehicle
	arrival, and also record the appropriate number of vehicle
	occupant arrivals.
	If the answer is "dropped off" then record the vehicle as both
	an arrival and a departure, and record the appropriate number
	of vehicle occupant arrivals.
	If the answer is "walking" then record as a pedestrian arrival.
	If the answer is "bus" then record as a bus passenger arrival.
	If the answer is "underground" then record as an underground
	passenger arrival. If the answer is "overground" then record as an overground
	passenger arrival.
	If the answer is "national rail" then record as a national rail
	passenger arrival.
	NOTE: This enumerator should take care to ensure that
	the correct modes and numbers are recorded when
	groups of people arrive at the site together.
All Mode Interviews	All people walking out of the site at this access should be
(Outbound)	asked the following question:
	"For this particular journey, which of the following will be your
	main method of transport (by distance)?
	Vehicle
	Walking
	• Bus



	Underground
	Overground
	National Rail"
	If the answer is "vehicle" then the type of vehicle needs to be
	determined by interview (one of the 7 standard classifications
	of car, motorcycle, taxi, light goods vehicle, public service
	vehicle, OGV1, OGV2). The following question will then need
	to be asked:
	"Have you parked, or are you being picked up?"
	If the answer is "parked" then record the vehicle as a vehicle
	departure, and also record the appropriate number of vehicle
	occupant departures.
	If the answer is "picked up" then record the vehicle as both an
	arrival and a departure, and record the appropriate number of
	vehicle occupant departures.
	If the answer is "walking" then record as a pedestrian
	departure.
	If the answer is "bus" then record as a bus passenger
	departure.
	If the answer is "underground" then record as an underground
	passenger departure.
	If the answer is "overground" then record as an overground
	passenger departure.
	If the answer is "national rail" then record as a national rail
	passenger departure.
	NOTE: This enumerator should take care to ensure that
	the correct modes and numbers are recorded when
	groups of people depart from the site together.
Special Conditions	None

Position of Enumerator	By the front door access to the site building (Photograph 2)
	By the front door access to the site building (Photograph 2).
Head Count (Inbound)	Record all people walking into the site building at this access
	as an inbound head count. This head count should be used to
	factor up the inbound interview sample at this access to 100%.
All Mode Interviews	All people walking into the site building at this access should
(Inbound)	be asked the following question:
· ·	"For this particular journey, which of the following has been
	your main method of transport (by distance)?
	Vehicle
	Walking
	5
	Cycle
	Scooter
	• Bus
	Underground
	Overground
	National Rail"
	If the answer is "vehicle" then the type of vehicle needs to be
	determined by interview (one of the 7 standard classifications
	of car, motorcycle, taxi, light goods vehicle, public service
	vehicle, OGV1, OGV2). The following question will then need
	to be asked:
	"Have you parked, or were you dropped off?"
	If the answer is "parked" then record the vehicle as a vehicle
	arrival, and also record the appropriate number of vehicle
	occupant arrivals.



	If the answer is "dropped off" then record the vehicle as both
	an arrival and a departure, and record the appropriate number of vehicle occupant arrivals.
	If the answer is "walking" then record as a pedestrian arrival.
	If the answer is "cycle" then record as a pedal cycle arrival.
	If the answer is "scooter" then record as a scooter arrival.
	If the answer is "bus" then record as a bus passenger arrival.
	If the answer is "underground" then record as an underground
	passenger arrival.
	If the answer is "overground" then record as an overground
	passenger arrival.
	If the answer is "national rail" then record as a national rail
	passenger arrival. NOTE: This enumerator should take care to ensure that
	the correct modes and numbers are recorded when
	groups of people arrive at the site together.
All Mode Interviews	All people walking out of the site building at this access should
(Outbound)	be asked the following question:
	"For this particular journey, which of the following will be your
	main method of transport (by distance)?
	Vehicle
	Walking
	Cycle
	Scooter
	• Bus
	Underground
	Overground
	National Rail ["] If the answer is "vehicle" then the type of vehicle needs to be
	determined by interview (one of the 7 standard classifications
	of car, motorcycle, taxi, light goods vehicle, public service
	vehicle, OGV1, OGV2). The following question will then need
	to be asked:
	"Have you parked, or are you being picked up?"
	If the answer is "parked" then record the vehicle as a vehicle
	departure, and also record the appropriate number of vehicle
	occupant departures.
	If the answer is "picked up" then record the vehicle as both an
	arrival and a departure, and record the appropriate number of vehicle occupant departures.
	If the answer is "walking" then record as a pedestrian
	departure.
	If the answer is "cycle" then record as a pedal cycle departure.
	If the answer is "scooter" then record as a scooter departure.
	If the answer is "bus" then record as a bus passenger
	departure.
	If the answer is "underground" then record as an underground
	passenger departure. If the answer is "overground" then record as an overground
	passenger departure.
	If the answer is "national rail" then record as a national rail
	passenger departure.
	NOTE: This enumerator should take care to ensure that
	the correct modes and numbers are recorded when
	groups of people depart from the site together.
Special Conditions	None



Position of Enumerator	By the front door access to the site building (Photograph 2).
Head Count (Outbound)	Record all people walking out of the site building at this
	access as an outbound head count. This head count should
	be used to factor up the outbound interview sample at this
	access to 100%.
All Mode Interviews	All people walking into the site building at this access should
(Inbound)	be asked the following question:
	"For this particular journey, which of the following has been
	your main method of transport (by distance)?
	Vehicle
	Walking
	Cycle Constant
	Scooter
	• Bus
	Underground
	Overground
	• National Rail"
	If the answer is "vehicle" then the type of vehicle needs to be
	determined by interview (one of the 7 standard classifications
	of car, motorcycle, taxi, light goods vehicle, public service
	vehicle, OGV1, OGV2). The following question will then need to be asked:
	"Have you parked, or were you dropped off?"
	If the answer is "parked" then record the vehicle as a vehicle
	arrival, and also record the appropriate number of vehicle
	occupant arrivals.
	If the answer is "dropped off" then record the vehicle as both
	an arrival and a departure, and record the appropriate number
	of vehicle occupant arrivals.
	If the answer is "walking" then record as a pedestrian arrival.
	If the answer is "cycle" then record as a pedal cycle arrival.
	If the answer is "scooter" then record as a scooter arrival.
	If the answer is "bus" then record as a bus passenger arrival.
	If the answer is "underground" then record as an underground
	passenger arrival.
	If the answer is "overground" then record as an overground
	passenger arrival.
	If the answer is "national rail" then record as a national rail
	passenger arrival.
	NOTE: This enumerator should take care to ensure that
	the correct modes and numbers are recorded when
All Mede Interviewe	groups of people arrive at the site together.
All Mode Interviews	All people walking out of the site building at this access should be asked the following question:
(Outbound)	"For this particular journey, which of the following will be your
	main method of transport (by distance)?
	Vehicle
	Walking
	Cycle
	Scooter
	Bus
	Underground Overground
	Overground National Dail"
	• National Rail"
	If the answer is "vehicle" then the type of vehicle needs to be determined by interview (one of the 7 standard classifications
	determined by interview (one of the 7 standard diassinualions



	of car, motorcycle, taxi, light goods vehicle, public service vehicle, OGV1, OGV2). The following question will then need
	to be asked:
	"Have you parked, or are you being picked up?"
	If the answer is "parked" then record the vehicle as a vehicle
	departure, and also record the appropriate number of vehicle
	occupant departures.
	If the answer is "picked up" then record the vehicle as both an
	arrival and a departure, and record the appropriate number of vehicle occupant departures.
	If the answer is "walking" then record as a pedestrian
	departure.
	If the answer is "cycle" then record as a pedal cycle departure.
	If the answer is "scooter" then record as a scooter departure.
	If the answer is "bus" then record as a bus passenger
	departure.
	If the answer is "underground" then record as an underground
	passenger departure.
	If the answer is "overground" then record as an overground
	passenger departure.
	If the answer is "national rail" then record as a national rail
	passenger departure.
	NOTE: This enumerator should take care to ensure that
	the correct modes and numbers are recorded when
	groups of people depart from the site together.
Special Conditions	None

Photograph 1



Vehicle access



Photograph 2



Front door access

Use of Cameras in TRICS Surveys

If video equipment is being used as part of the TRICS Survey, it is the responsibility of the Survey Company to attain permission from the client before the survey is undertaken, stating the reasons why the use of video is required. Permission might also be required from the Local Highway Authority if equipment is being mounted on street furniture. Adequate signage in the vicinity of the video recording equipment needs to be provided to notify individuals of surveillance information processing, the signs should also state people's rights of access to recordings/images of themselves. Video equipment should only be placed in areas required for the purposes of the survey and should have consideration to the privacy of the general public, the survey company should undertake a Privacy Impact Assessment (PIA) to ensure that all cameras serve a legitimate purpose for the undertaking of the specific transportation survey. All camera locations will be agreed, in writing, between the site operator and the survey company prior to the survey being undertaken.

The video footage should only be used for the purposes of the survey being undertaken and should use as low resolution as possible for the purpose of the survey to ensure that recognition of facial features is minimised, video records should not contain any audio content. Once completed the video files should be securely stored in compliance with General Data Protection Regulations and access restricted to authorised personnel only. The video files should be deleted once the survey data has been fully validated by TRICS Consortium Ltd.